
PRODUCT SPECIFICATIONS





History

J&K Cabinetry was founded in year 2003 with the goal of providing customers with the highest quality of cabinets available at an affordable price. For the past 22 years, J&K has been providing distinctive and stylish line of kitchen cabinets and bathroom vanities, and it continues to grow today as a unique cabinet brand.



Products

All of J&K's cabinets and vanities are readyto-assemble (RTA), ready-to-build (RTB), and semi-customizable to the customers' specific needs. J&K products are constructed with 100% solid wood doors and frames, 5/8" thick plywood boxes, soft-close metal door hinges, 3/4 to full extension drawers with soft-close metal glides, and more.

By making all these "optional upgrades" a necessary standard, the overall quality, functionality, durability, and value of J&K products are significantly improved without adding the burden of higher prices for the customers.

1 3 4 5 **Standard Features** 6 7 8 Warranty 9 11 **Base Cabinets** 12 Wall Cabinets 20 Glass Shelf & Insert 34 35 38

41

42

50

58

62

68

70

Table of Contents

Door Styles & Finishes

Environmental Commitment

Finest Furniture Finishes

Superior Construction

J&K Specification & Nomenclature

J&K Cabinet Dimensions

Maintenance & Care

Pantry & Oven Cabinets

Storage & Organization

Hoods & Specialty Cabinets

Bathroom Vanities

Dummy Doors, Drawers & Replacements

Panels & Fillers

Moldings

- Valances & Decor Blocks
- **Onlays, Corbels & Posts**

DOOR STYLES & FINISHES

DOOR STYLES & FINISHES

CONTEMPORARY





Castle Grey

S5

Notes: Constructed with ALL-WOOD reversed raised panel door for S-series.



S1 Java Coffee

TRANSITIONAL



Notes: Constructed with ALL-WOOD reversed raised panel door for B-series.

TRADITIONAL

White

M01 Chocolate Glazed

*Note: Availability for a particular product style and color may vary depending on locations. Please check with your local J&K Cabinetry authorized wholesaler for current availability before planning your projects.





Notes: Constructed with plywood center panel for E-series.

*Note: The photography and color samples shown in this spec book have been reproduced as accurately as printing technologies permit and are for representation only. To ensure the highest satisfaction, we strongly recommend you view an actual product sample prior to ordering cabinetry.

*Note: Natural wood characteristics such as gum pockets, streaks and pin knots may be visible, particularly with some of our light paints. These characteristics tend to be more pronounced on the backs of our drawers and doors.

ENVIRONMENTAL COMMITMENT

FINEST FURNITURE FINISHES





AkzoNobel



J&K Cabinetry believes that a healthy environment is the backbone to the happy lives of our customers and our society. In addition to its continued effort to improve product qualities and values, J&K is committed to providing environmental-friendly and healthy products.

J&K products' hardwood-plywood materials are "EPA TSCA Title VI Compliant," also known as "CARB 2 Compliant" for formaldehyde. J&K also uses AkzoNobel, a leading global company in sustainable paints and coatings, for its cabinet finishes.

- craftsmanship details:
- 1. The finest solid wood is sanded until smooth and vacuumed.
- 2. An equalizer stain is applied to balance the base color of the wood.
- 3. A toner is applied to establish color uniformity.
- 4. A deep penetrating stain is applied to reveal the hidden beauty of the natural grain.
- 5. All stained surfaces are hand-rubbed and wiped of excess stain and then slowly air-dried.
- 6. A wood sealer is applied, penetrating all exposed wood surfaces for uniform protection.
- 7. All surfaces are hand-sanded, providing a smooth, consistent surface.
- 8. A glaze is applied by hand (if applicable).
- 9. A color consistency examination is performed with additional touch-ups, if needed.
- household chemicals.

Natural Wood Characteristics:





Note: All solid wood may contain natural "imperfections," such as variations in color, grain, mineral streaks and knots.

J&K's solid wood cabinet finishes are processed thorough the following excellent



10. A final protective top coat is applied, maximizing resistance to scuffing, moisture, fading and most



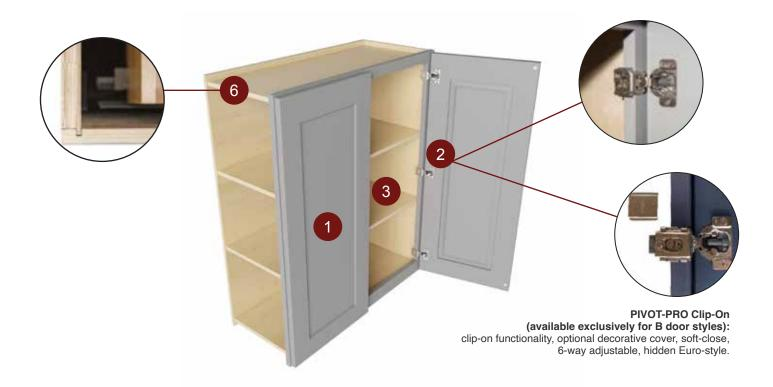


Mineral Streaks



Heartwood

SUPERIOR CONSTRUCTION



Wall Cabinet with two doors (sample only).



Base Cabinet with one drawer and one door in Castle Grey (S5).

STANDARD FEATURES

- come with the following **STANDARD** features:
 - 1. DOOR PANEL 3/4" thick solid wood, full overlay door.
 - 2. DOOR HINGE 6-way adjustable, soft-close metal and hidden Euro-style. - PIVOT-PRO Clip-On (available exclusively for B door styles): clip-on functionality, optional decorative cover, soft-close, 6-way adjustable, hidden Euro-style. 3. ADJUSTABLE SHELF – 3/4" thick cabinet-grade plywood, clear coat finish on all sides and edges;
- - with metal shelf rests.
 - 4. DRAWERS 5/8" thick solid wood on all sides, dovetail construction.
 - 5. DRAWER GLIDE 3/4 to Full extension pull-out, soft-close metal and concealed under-mount.
 - 6. PLYWOOD BOX 5/8" thick cabinet-grade plywood, clear coat finish on interior sides; matching color finish on exterior sides.

 - 8. DOOR BUMPER Promotes quiet-closing and reduces slamming for maximum durability.
- Base and Vanity Sink Cabinets.



NOTE:

As we continue to improve our product qualities and designs, the actual functionality of Door Hinges and Drawer Glides may vary slightly between existing and newest product styles and finishes. Please check with your local J&K Cabinetry authorized wholesaler for the most current updates.

All J&K's cabinets and vanities are superiorly constructed with 100% solid wood and proudly

7. METAL BRACKET - Corner bracket reinforcements in base cabinets for maximum stability.

Tilt-out Trays have been another upgrade and STANDARD feature in all of J&K's Kitchen Sink

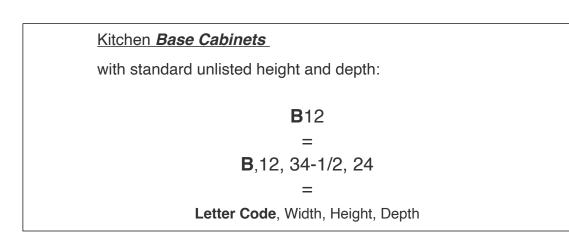


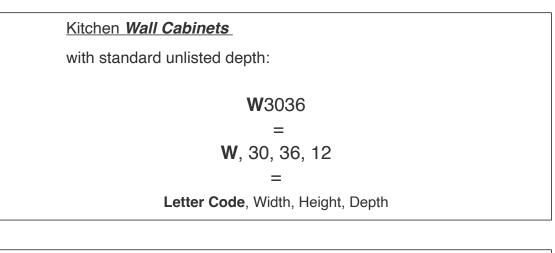
J&K SPECIFICATION & NOMENCLATURE

J&K CABINET DIMENSIONS

All of

All of J&K's cabinet dimensions come in 3" increments ranging from 9" to 42" in width for regular Base Cabinets and Wall Cabinets. Height and depth usually come in standard (and unlisted) sizes. Other non-standard or special dimensions are either fully listed or unspecified.





Bathroom Vanity Cabinets

with standard unlisted height:

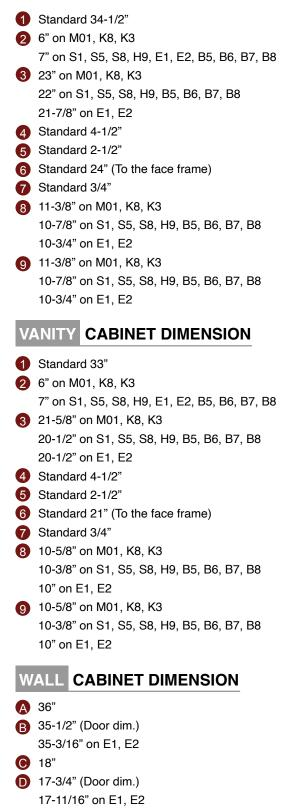


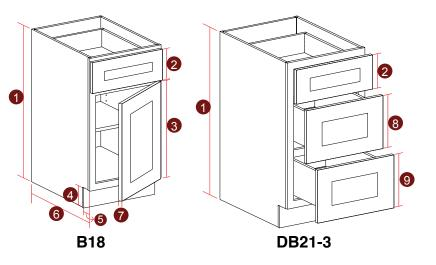
= **FA**, 24, 33, 21

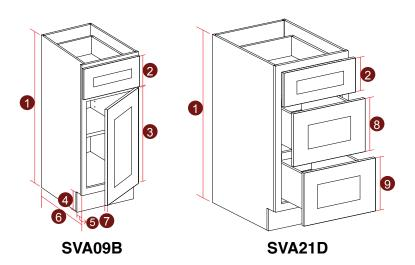
=

Letter Code, Width, Height, Depth

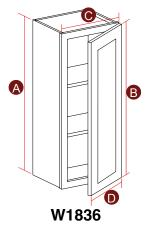








Notes



Single Door Column Cabinets, 1/8" – 1/2" deviation expected. Door opening direction: Flip the Wall Cabinet to change the hinge side. Unscrew the Base Cabinet door to switch hinge side.



J&K FIVE YEAR LIMITED WARRANTY

J&K CABINETRY ("J&K") extends the following limited warranty on all cabinets sold by J&K within the United States and Canada. This Limited Warranty is only applicable to Products sold to the original purchasing consumer on or after January 1, 2019. J&K warrants that all cabinets purchased from J&K will be free from all unnatural defects in material and workmanship in accordance with J&K quality standards sheet under normal residential use for 5 years from the date of the original purchase or as long as the original purchasing consumer owns the home in which such cabinets are installed, whichever is less. This warranty is non-transferable to subsequent owners of the home. Door hinges and all drawers glide system, including system hardware (lift system), however, are warranted for only 1 year under normal residential use from the date of the original purchase. PLEASE NOTE: this limited warranty is only applicable to products purchased directly from authorized retailers or distributors. Warranty claims for products purchased from online retailers, auction websites, any unauthorized third-party sellers may not be honored. We strongly recommend purchasing our products from authorized sellers to ensure the validity of the warranty.

THIS LIMITED WARRANTY IS SUBJECT TO ALL LIMITATIONS, EXCLUSIONS, DISCLAIMERS, AND PROCEDURES SET FORTH HEREIN.

The warranty does not cover defects caused by improper handling, storage, dirt, chemicals, abrasive or citrus cleaning products, installation, assembly or disassembly, transit or other intentional or negligent damage, product modifications, exposure to the extreme moisture, humidity or excessive heat or cold (temperature outside the range of 50-85°F and humidity outside the range of 30-55% are considered extreme), nor does it cover defects arising from normal wear and tear, misuse, neglect, accidents, alterations, improper use, exposure to improper loads, or failure to maintain properly. Any modification to the hardware structure or finish of the original consumer purchaser's cabinetry by anyone other than those specifically authorized by J&K to do so shall void this limited liability warranty. The product must be used exclusively for its intended purpose in order to be covered by this limited liability warranty. This limited liability warranty shall become void if the cabinets or any components or parts thereof are in any way modified, improperly installed or damaged prior to or during installation, or installed or used in other than normal residential applications.

Natural woods may vary in color, grain pattern, and characteristics and exhibit subtle changes as they age. Wood characteristics that naturally occur, such as variations in color, grain, mineral streaks and knots, are not considered defects. J&K will not be held responsible for these variations in your cabinetry. For example, painted doors, drawer fronts, and face frames may eventually have visible cracking around the joint area, and cabinet colors may darken or lighten over time. These conditions are considered a normal occurrence and are not included or covered by this limited liability warranty. A glazed finish by character is an uneven finish. Some edges and profiles will have heavier hang up than others and glazing may vary cabinet to cabinet, door to drawer and item to item. This may result in overall color variations but is not considered a defect. UV light, Sunlight, smoke, household cleaners, and other environmental conditions may also affect the color and integrity of the Product's finish or appearance over time. These variations are considered to be the nature of the material in relation to their environmental exposure and are not considered defects in material or workmanship and are not covered under this Limited Warranty.

Mitered door joints in particular are likely to react to conditions of their environment. Gaps that may develop in door joints due to conditions of their environment are not included or covered by this limited liability warranty. This limited liability warranty does not cover or apply to hairline cracks of cabinetry; hairline cracks are unavoidable in wood cabinets given the nature of the material. Every species and grade of solid wood behaves in such a way as to eventually result in hairline cracks.

Wood is wood and expansion and contraction still happen year after year as it compensates and adjusts to ever changing atmospheric humidity and temperature conditions. Observing shrinkage, expansion, and even visible lines on center panels of doors is very common. It will return to its natural position once it has adjusted to seasonal changes. For the same reason, all door warpage greater than " will be warranted. Please remove all doors and check them on a flat surface for the above stated warpage before requesting replacement.

Warranty Performance. J&K periodically updates and makes changes to its product line and specifications. If a warranty claim is filed during the warranty period against obsolete or changed product and repair is not possible. J&K will, at its sole option, repair or replace the part under warranty with a new part of the same style or with a similar style currently offered and does not include or cover any other costs, including but not limited to any costs of service, labor, shipment, transportation, removal or installation related to the repair or replacement. J&K is not responsible for a replacement product that may not match the installed product exactly. If a manufacturing defect occurs within this limited liability warranty's terms and conditions and J&K determines to replace the defective cabinet or component or part thereof, J&K will ship the replacement cabinet or component or part thereof to the original consumer purchaser via ground shipper or freight carrier, at J&K's sole discretion.

DISCLAIMER OF OTHER WARRANTIES:

THIS WRITING IS THE COMPLETE AND EXCLUSIVE REMEDY FOR ANY ORIGINAL CONSUMER PURCHASER. FOR BREACH OF WARRANTY. THE STATEMENT OF THE EXPRESS WARRANTIES PROVIDED HEREIN IS IN LIEU OF ANY AND ALL OTHER EXPRESS AND/OR STATUTORY WARRANTIES, TO THE EXTENT PROVIDED BY LAW. IN NO EVENT SHALL J&K BE LIABLE FOR INCIDENTAL OR CONSEQUENTIAL DAMAGES TO ANY ORIGINAL CONSUMER PURCHASER OR A THIRD PARTY, INCLUDING BUT NOT LIMITED TO DAMAGES ARISING FROM PERSONAL INJURY, LOST PROFITS, LOSS OF BUSINESS OPPORTUNITIES, LOSS OF PROPERTY, ECONOMIC LOSS, STATUTORY OR EXEMPLARY DAMAGES, WHETHER FROM NEGLIGENCE, WARRANTY, STRICT LIABILITY OR OTHERWISE. ANY AND ALL IMPLIED WARRANTIES OF MERCHANTABILITY, FITNESS FOR A PARTICULAR PURPOSE, COURSE OF DEALING AND USAGE OF TRADE, AND ANY AND ALL OTHER WARRANTIES. EXPRESS OR IMPLIED, ARE EXCLUDED AND DISCLAIMED, EXCEPTING ONLY THOSE EXPRESS WARRANTIES SPECIFICALLY SET FORTH IN THIS LIMITED LIABILITY WARRANTY. IN NO EVENT SHALL J&K BE LIABLE FOR ANY INDIRECT DAMAGES RESULTING FROM INSTALLATION, USE OR FAILURE OF ITS PRODUCTS. THIS LIMITED LIABILITY WARRANTY IS J&K'S SOLE WARRANTY, AND NO DEALER, DISTRIBUTOR OR AGENT POSSESSES ANY AUTHORITY WHATSOEVER TO MODIFY OR ENLARGE THIS WARRANTY IN ANYWAY. SOME STATES DO NOT ALLOW LIMITATIONS ON HOW LONG AN IMPLIED WARRANTY LASTS, SO THE ABOVE LIMITATION MAY NOT APPLY TO YOU.

CLAIMS:

To file a warranty claim, first contact your locally authorized J&K builder, dealer or distributor who installed and sold the J&K product. They will obtain the information necessary to make a claim decision and forward such information in writing to J&K. A dated sales receipt as proof of purchase is also required to obtain benefits from these warranties. At its discretion, J&K may require an inspection of the allegedly defective product before repairing or replacing. If you have difficulty obtaining assistance, please email all documents to contact@jandkcabinetry. com, with an explanation of the defect. Please do not send the allegedly defective cabinet or component or part thereof to J&K, unless and until expressly requested to do so by our claims department. Pictures of cabinets or components or parts thereof may be requested by J&K. Making a fraudulent claim may be a crime, and violators may be prosecuted. J&K reserves the right to make all final decisions regarding warranty claims.

This limited liability warranty and its enforcement, and any and all claims or disputes arising out of, relating to or in connection with this limited liability warranty or the making, performance or interpretation of this limited liability warranty, shall be (1) governed by and construed exclusively in accordance with the laws of the State of New York, without regard to the conflicts of law or choice of law principles of the State of New York or any other jurisdiction (including but not limited to U.S. federal law) that would require the application of the law of any other jurisdiction, and (2) brought only in the United States District Court for the District of Southern District of New York or the New York Supreme Court, Nassau County.



MAINTENANCE & CARE

General Information:

- As a general rule, keep all cabinet surfaces dry at all times.
- Cabinet surfaces shall be dried immediately with a soft, lint-free cotton cloth.
- Avoid using a dish cloth or sponge. Avoid ammonia-based cleaners and soaps with dye. Harsh detergent residues may harm cabinet finishes.
- As with all wood products, quick temperature changes and excessive moisture can be harmful to the cabinet finish and overall cabinet stability.

Basic Cleaning:


- To remove dust after installation and for initial cleaning, use a soft, lint-free cotton cloth to wipe down all exterior and interior surfaces.
- For regular basic cleaning, use a soft, lint-free cotton cloth dampened with a mild detergent or soap and warm water. For best results, use a blotting action rather than a wiping motion, when cleaning.
- Wipe up food spills and water spots immediately with a lint-free cotton cloth, so moisture is not absorbed into the cabinet surfaces.

Cleaning of Glass Door Inserts:

- Use a household glass cleaner with a soft, clean cloth.
- Apply the glass cleaner directly to the cleaning cloth rather than on the glass or mirror.
- Avoid excess glass cleaner running into the cabinet joints.
- Ammonia should never be used in full strength.

Basic Care & Things to Avoid:

- When in doubt of a cleaner's suitability, DO NOT USE.
- Never use scouring pads, steel wool, wire brushes or powdered cleansers.
- Never leave a cloth moistened with cleaner on any cabinet surface for any length of time.
- Check the areas around the sink and dishwasher to make sure that water and detergents do not dry on the cabinet surfaces.
- Avoid draping wet or damp dish towels over doors of the base cabinets.
- Do not attach towel racks to the interior of cabinet doors.
- Avoid placing small kitchen appliances where the heat or steam is directed onto cabinet surfaces.
- Do not leave printed materials (newspapers, magazines, etc.) on the cabinet surfaces, as the printing can bleed into the cabinet finish.

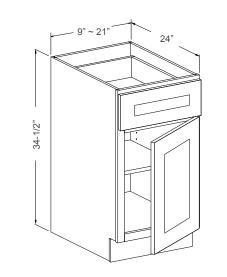


BASE CABINETS

www.jkohio.com



BASE CABINETS

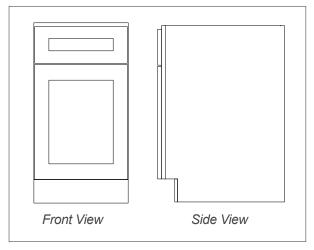


Features

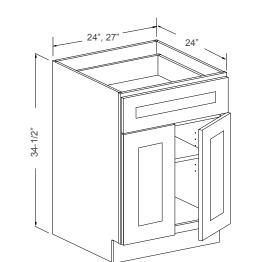
I Drawer

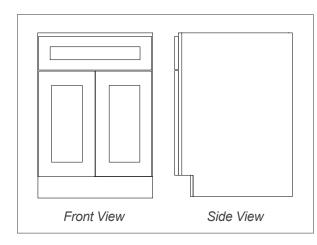
1 Door

I Adjustable Shelf



Item Code	em Code Dimensions	
B09	9W x 34-1/2H x 24D	42 LB
B12	12W x 34-1/2H x 24D	45 LB
B15	15W x 34-1/2H x 24D	50 LB
B18	18W x 34-1/2H x 24D	53 LB
B21	21W x 34-1/2H x 24D	57 LB

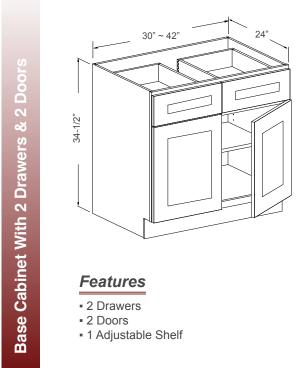


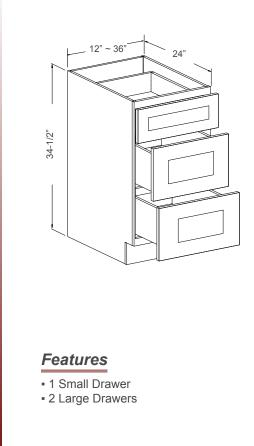


Features

- 1 Drawer
- 2 Doors
- 1 Adjustable Shelf

Item Code	Dimensions	Weight
B24	24W x 34-1/2H x 24D	63 LB
B27	27W x 34-1/2H x 24D	68 LB





Drawer Base With 3 Drawers

PLEASE CALL FIRST All specifications are subject to change without notice. All images are for reference only. To ensure the high-est satisfaction, we strongly recommend you view an actual sample for product style and construction.

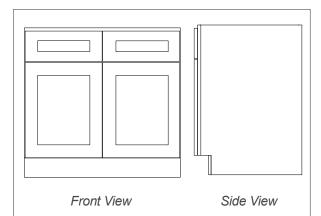
PLEASE CALL FIRST Availability for a particular product style and color may vary depending on locations. Please check with your local *J&K Cabinetry* authorized wholesaler for current availability before planning your projects.

Õ

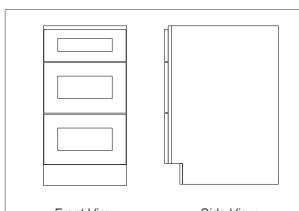
Base

Base Cabinet With 1 Drawer & 1





Item Code	Dimensions	Weight
B30	30W x 34-1/2H x 24D	81 LB
B33	33W x 34-1/2H x 24D	85 LB
B36	36W x 34-1/2H x 24D	89 LB
B42	42W x 34-1/2H x 24D	94 LB



Front View

Side View

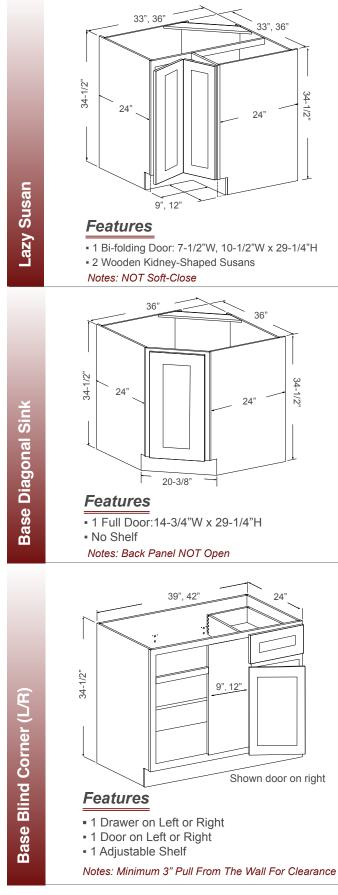
	Item Code	Dimensions	Weight
	DB12-3	12W x 34-1/2H x 24D	68 LB
	DB15-3	15W x 34-1/2H x 24D	76 LB
	DB18-3	18W x 34-1/2H x 24D	81 LB
	DB21-3	21W x 34-1/2H x 24D	86 LB
	DB24-3	24W x 34-1/2H x 24D	93 LB
r	DB27-3	27W x 34-1/2H x 24D	96 LB
	DB30-3	30W x 34-1/2H x 24D	103 LB
	DB33-3	33W x 34-1/2H x 24D	107 LB
	DB36-3	36W x 34-1/2H x 24D	111 LB



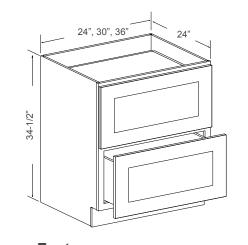


70 LB

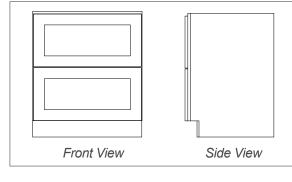
BASE CABINETS



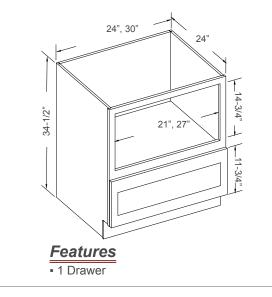
PLEASE CALL FIRST All specifications are subject to change without notice. All images are for reference only. To ensure the highest satisfaction, we strongly recommend you view an actual sample for product style and construction.

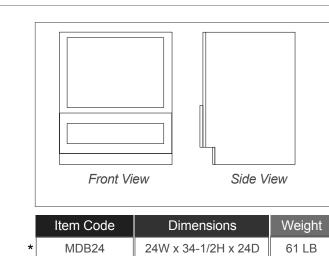


Features 2 Large Drawers

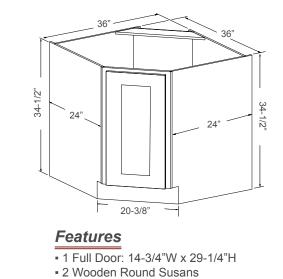


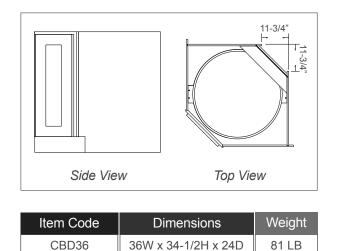
Item Code	Dimensions	Weight
DB24-2	24W x 34-1/2H x 24D	83 LB
DB30-2	30W x 34-1/2H x 24D	93 LB
DB36-2	36W x 34-1/2H x 24D	104 LB





MDB30

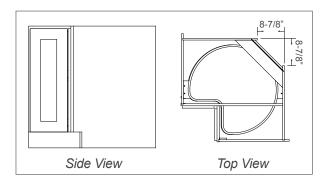




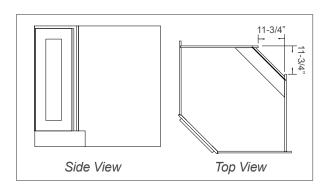
30W x 34-1/2H x 24D

PLEASE CALL FIRST Availability for a particular product style and color may vary depending on locations. Please check with your local *J&K Cabinetry* authorized wholesaler for current availability before planning your projects.

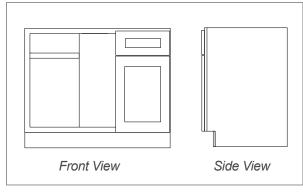




Item Code	Dimensions	Weight
LS3309	33W x 34-1/2H x 24D	77 LB
LS3612	36W x 34-1/2H x 24D	81 LB



Item Code	Dimensions	Weight
CSB36	36W x 34-1/2H x 24D	62 LB



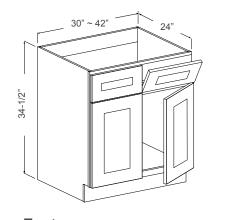
Item Code	Dimensions	Weight
BBC39L/R	39W x 34-1/2H x 24D	72 LB
BBC42L/R	42W x 34-1/2H x 24D	78 LB

Notes: Door Width 15"W In BBC39L/R; 18"W In BBC42L/R.



Weiaht

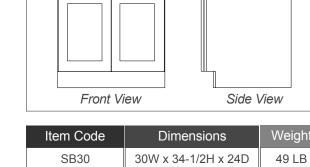
BASE CABINETS



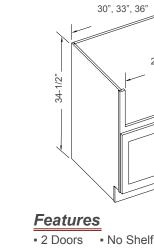
Features • 2 Tilt-Out Drawers With Trays • 2 Doors • No Shelf Notes: Back Panel Open

, 33

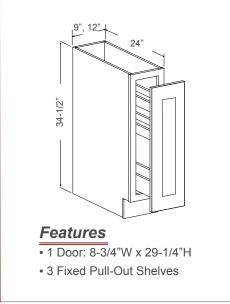
27".



SB42	42W x 34-1/2H x 24D	59 LB
SB36	36W x 34-1/2H x 24D	54 LB
SB33	33W x 34-1/2H x 24D	50 LB
3030	3000 X 34-1/2H X 24D	49 LD

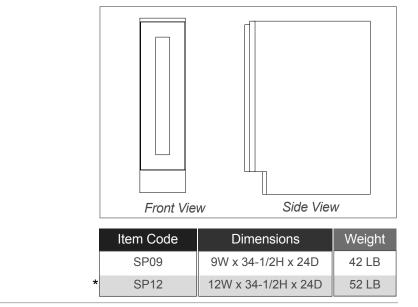


Notes: Back Panel NOT Open

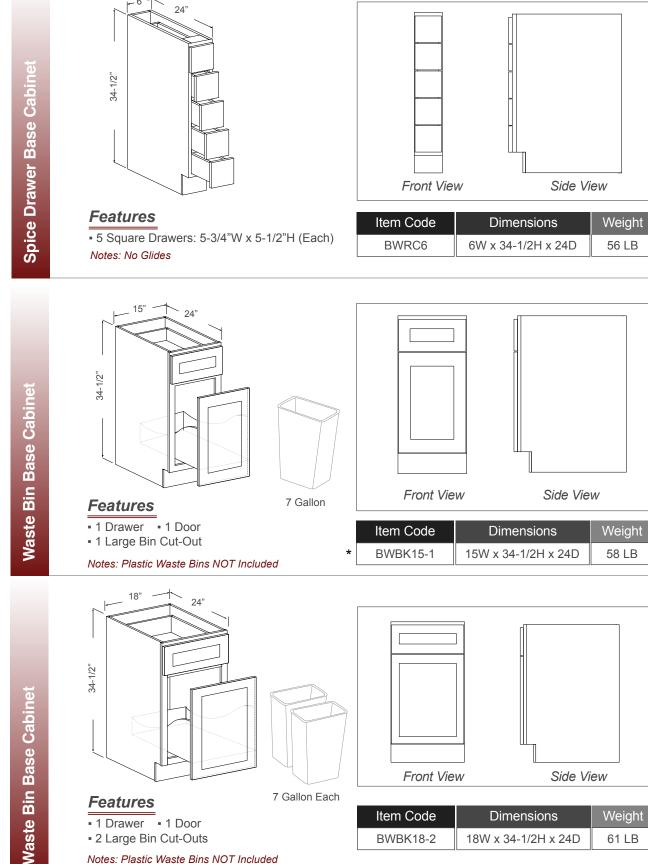


Front View	Side View

Item Code	Dimensions	Weight
FSB30	30W x 34-1/2H x 24D	48 LB
FSB33	33W x 34-1/2H x 24D	50 LB
FSB36	36W x 34-1/2H x 24D	53 LB



PLEASE CALL FIRST Availability for a particular product style and color may vary depending on locations. Please check with your local *J&K Cabinetry* authorized wholesaler for current availability before planning your projects.



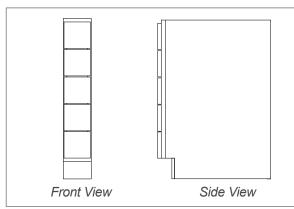
• 2 Large Bin Cut-Outs

Notes: Plastic Waste Bins NOT Included

PLEASE CALL FIRST All specifications are subject to change without notice. All images are for reference only. To ensure the highest satisfaction, we strongly recommend you view an actual sample for product style and construction.

Sink Base With 2 Doors





	Item Code	Dimensions	Weight
h)	BWRC6	6W x 34-1/2H x 24D	56 LB

18W x 34-1/2H x 24D 61 LB BWBK18-2

Corner

End

Base

Corn

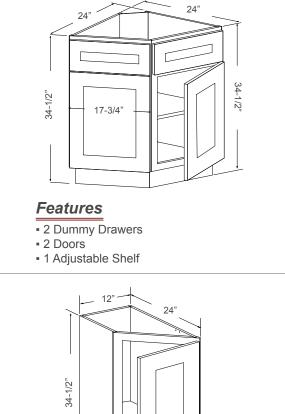
End

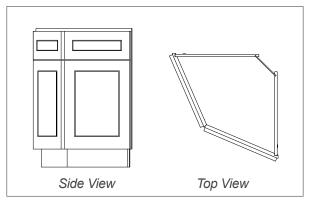
Base Diagonal

End Shelf (L/R)

Base







Item Code	Dimensions	Weight
BEC24	24W x 34-1/2H x 24D	48 LB

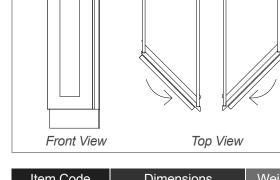
BDEC12L

BDEC12R



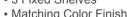






Item Code	Dimensions	vveignt
BDEC12L	12W x 34-1/2H x 24D	33 LB
BDEC12R	12W x 34-1/2H x 24D	33 LB






Matching Color Finish

			•••
			•
			•••
			•
		ų	
Front View		В	ack Vie
Item Code	Di	mensio	ns

Item Code	Dimensions	Weight
BES09L/R	9W x 34-1/2H x 24D	34 LB

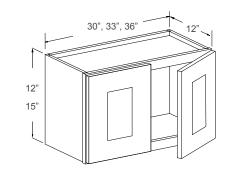
PLEASE CALL FIRST Availability for a particular product style and color may vary depending on locations. Please check with your local *J&K Cabinetry* authorized wholesaler for current availability before planning your projects.

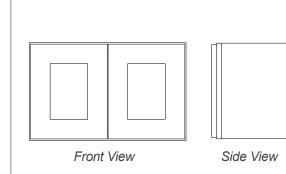


WALL CABINETS



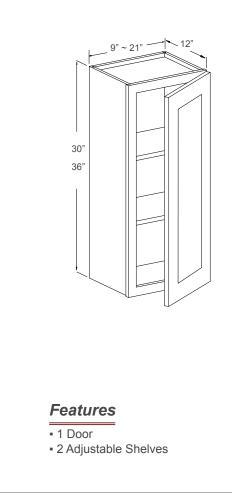
WALL CABINETS





Item Code	Dimensions	Weight
W3012	30W x 12H x 12D	20 LB
W3312	33W x 12H x 12D	22 LB
W3612	36W x 12H x 12D	23 LB
W3015	30W x 15H x 12D	22 LB
W3315	33W x 15H x 12D	25 LB
W3615	36W x 15H x 12D	27 LB



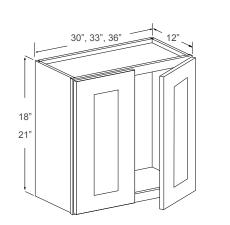


Wall Cabinet - 30"H & 36"H

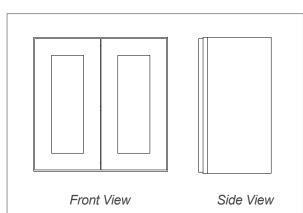
est satisfaction, we strongly recommend you view an actual sample for product style and construction.

Features

2 Doors No Shelf



2 Doors No Shelf



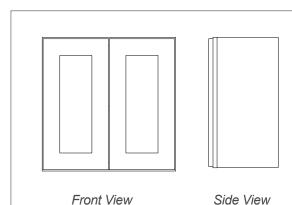
Item Code	Dimensions	Weight
W3018	30W x 18H x 12D	26 LB
W3318	33W x 18H x 12D	28 LB
W3618	36W x 18H x 12D	30 LB
W3021	30W x 21H x 12D	29 LB
W3321	33W x 21H x 12D	31 LB
W3621	36W x 21H x 12D	36 LB

PLEASE CALL FIRST Availability for a particular product style and color may vary depending on locations. Please check with your local *J&K Cabinetry* authorized wholesaler for current availability before planning your projects.

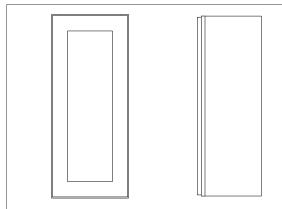
Cabinet - 18"H & 21"H

Wall (





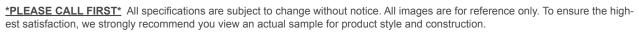
Item Code	Dimensions	Weight
W3024	30W x 24H x 12D	36 LB
W3324	33W x 24H x 12D	40 LB
W3624	36W x 24H x 12D	41 LB



Front View

Side View

Item Code	Dimensions	Weight
W0930	9W x 30H x 12D	20 LB
W1230	12W x 30H x 12D	23 LB
W1530	15W x 30H x 12D	27 LB
W1830	18W x 30H x 12D	30 LB
W2130	21W x 30H x 12D	32 LB
W0936	9W x 36H x 12D	23 LB
W1236	12W x 36H x 12D	27 LB
W1536	15W x 36H x 12D	29 LB
W1836	18W x 36H x 12D	34 LB
W2136	21W x 36H x 12D	38 LB





Side View

Weight

38 LB

42 LB

46 LB

50 LB

52 LB

59 LB

43 LB

45 LB

51 LB

55 LB

59 LB

66 LB

Dimensions

24W x 30H x 12D

27W x 30H x 12D

30W x 30H x 12D

33W x 30H x 12D

36W x 30H x 12D

42W x 30H x 12D

24W x 36H x 12D

27W x 36H x 12D

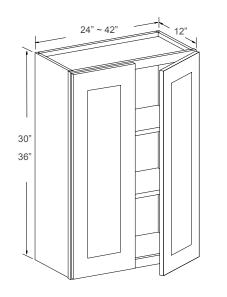
30W x 36H x 12D

33W x 36H x 12D

36W x 36H x 12D

42W x 36H x 12D

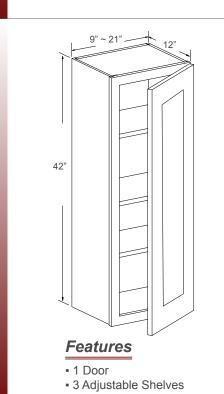
WALL CABINETS

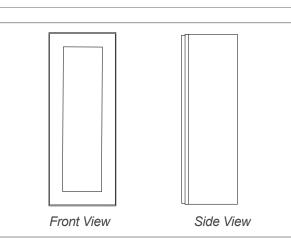


Features

2 Doors

2 Adjustable Shelves





Front View

Item Code

W2430

W2730

W3030

W3330

W3630

W4230

W2436

W2736

W3036

W3336

W3636

W4236

Item Code	Dimensions	Weight
W0942	9W x 42H x 12D	27 LB
W1242	12W x 42H x 12D	31 LB
W1542	15W x 42H x 12D	34 LB
W1842	18W x 42H x 12D	40 LB
W2142	21W x 42H x 12D	43 LB

PLEASE CALL FIRST Availability for a particular product style and color may vary depending on locations. Please check with your local *J&K Cabinetry* authorized wholesaler for current availability before planning your projects.



24" ~ 42" 42

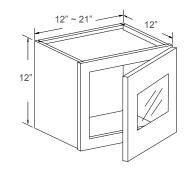
Features 2 Doors

Wall Cabinet - 42"H

Cabinet Glass Insert Door - 12"

Wall

3 Adjustable Shelves



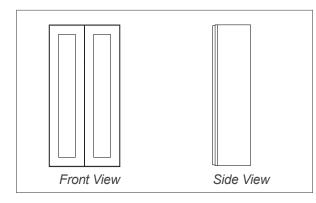
Features

- 1 Door
- No Shelf
- Matching Color Interior

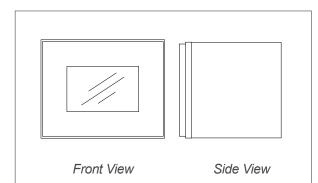
Notes: Glass Insert Not Included

PLEASE CALL FIRST All specifications are subject to change without notice. All images are for reference only. To ensure the highest satisfaction, we strongly recommend you view an actual sample for product style and construction.





Item Code	Dimensions	Weight
W2442	24W x 42H x 12D	49 LB
W2742	27W x 42H x 12D	55 LB
W3042	30W x 42H x 12D	60 LB
W3342	33W x 42H x 12D	63 LB
W3642	36W x 42H x 12D	69 LB
W4242	42W x 42H x 12D	78 LB



	Item Code	Dimensions	Weight
*	WM1212H	12W x 12H x 12D	10 LB
*	WM1512H	15W x 12H x 12D	12 LB
*	WM1812H	18W x 12H x 12D	13 LB
*	WM2112H	21W x 12H x 12D	15 LB

12"

Features

Matching Color Interior

Notes: Glass Inserts NOT Included

2 Doors No Shelf 24" ~ 36"



WALL CABINETS

30

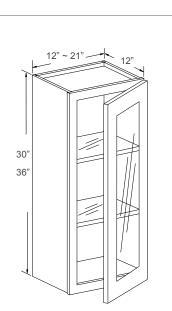
36

Wall Cabinet Glass Insert Door - 30"H

Door Wall Cabinet Glass Insert

30"

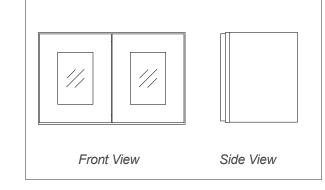
Wall Cabinet Glass Insert Door



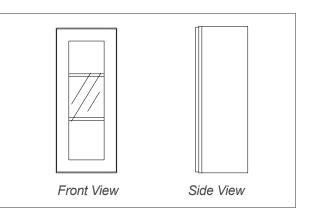
Features

- I Door
- 2 Adjustable Glass Shelves
- Matching Color Interior
- Notes: Glass Shelves And Glass Insert NOT Included

PLEASE CALL FIRST Availability for a particular product style and color may vary depending on locations. Please check with your local *J&K Cabinetry* authorized wholesaler for current availability before planning your projects.



	Item Code	Dimensions	Weight
*	WM2412H	24W x 12H x 12D	17 LB
*	WM2712H	27W x 12H x 12D	19 LB
*	WM3012H	30W x 12H x 12D	21 LB
*	WM3312H	33W x 12H x 12D	21 LB
*	WM3612H	36W x 12H x 12D	25 LB



Item Code	Dimensions	Weight
WM1230H	12W x 30H x 12D	18 LB
WM1530H	15W x 30H x 12D	20 LB
WM1830H	18W x 30H x 12D	22 LB
WM2130H	21W x 30H x 12D	25 LB
WM1236H	12W x 36H x 12D	21 LB
WM1536H	15W x 36H x 12D	23 LB
WM1836H	18W x 36H x 12D	25 LB
WM2136H	21W x 36H x 12D	28 LB

Features 2 Doors 2 Adjustable Glass Shelves Matching Color Interior

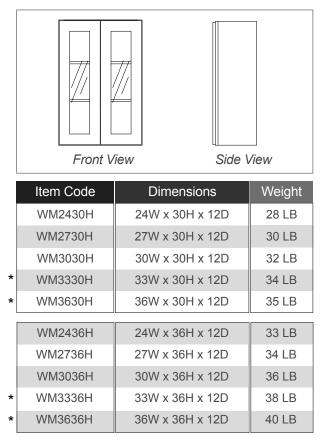
24" ~ 36'

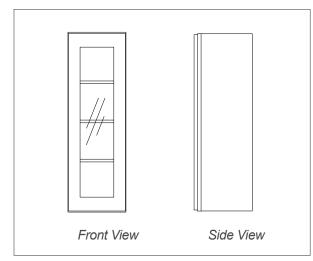
Notes: Glass Shelves And Glass Inserts NOT Included



PLEASE CALL FIRST All specifications are subject to change without notice. All images are for reference only. To ensure the highest satisfaction, we strongly recommend you view an actual sample for product style and construction.



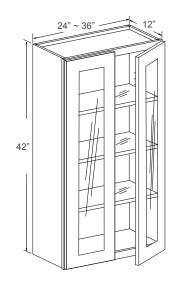


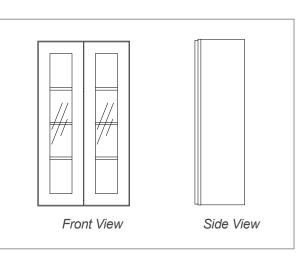


Item Code	Dimensions	Weight
WM1242H	12W x 42H x 12D	25 LB
WM1542H	15W x 42H x 12D	27 LB
WM1842H	18W x 42H x 12D	28 LB
WM2142H	21W x 42H x 12D	32 LB



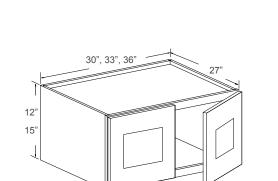
WALL CABINETS





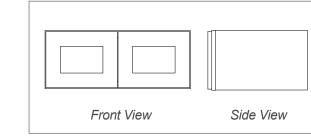
Item Code Dimensions Weight

				•
Footuroo		WM2442H	24W x 42H x 12D	38 LB
Features		WM2742H	27W x 42H x 12D	40 LB
 2 Doors 3 Adjustable Glass Shelves 		WM3042H	30W x 42H x 12D	42 LB
 Matching Color Interior 		WM3342H	33W x 42H x 12D	43 LB
Notes: Glass Shelves And Glass Inserts NOT Included	*	WM3642H	36W x 42H x 12D	44 LB




Features

2 Doors No Shelf



Item Code	Dimensions	Weight
W301227	30W x 12H x 27D	35 LB
W331227	33W x 12H x 27D	38 LB
W361227	36W x 12H x 27D	40 LB
W301527	30W x 15H x 27D	38 LB
W331527	33W x 15H x 27D	40 LB
W361527	36W x 15H x 27D	45 LB

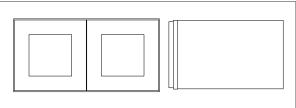
PLEASE CALL FIRST Availability for a particular product style and color may vary depending on locations. Please check with your local *J&K Cabinetry* authorized wholesaler for current availability before planning your projects.





PLEASE CALL FIRST All specifications are subject to change without notice. All images are for reference only. To ensure the highest satisfaction, we strongly recommend you view an actual sample for product style and construction.

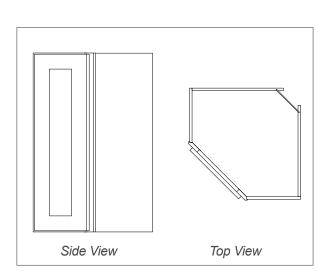




Front View

Side View

Item Code	Dimensions	Weight
W301827	30W x 18H x 27D	41 LB
W331827	33W x 18H x 27D	42 LB
W361827	36W x 18H x 27D	46 LB
W302127	30W x 21H x 27D	46 LB
W332127	33W x 21H x 27D	49 LB
W362127	36W x 21H x 27D	51 LB
W302427	30W x 24H x 27D	57 LB
W332427	33W x 24H x 27D	59 LB
W362427	36W x 24H x 27D	61 LB

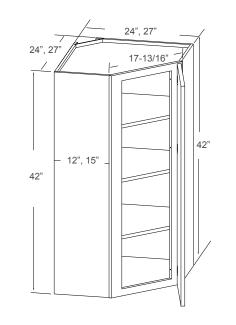


	Item Code	Dimensions	Weight
	WDC2430	24W x 30H x 12D	55 LB
*	WDC273015	27W x 30H x 15D	
	WDC2436	24W x 36H x 12D	61 LB
*	WDC273615	27W x 36H x 15D	74 LB





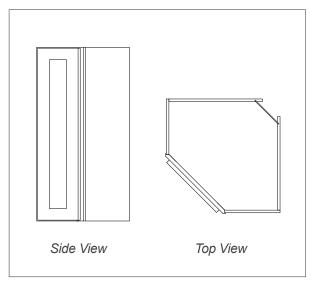
WALL CABINETS



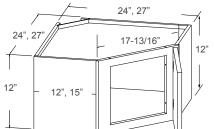
Features

1 Door

3 Adjustable Shelves

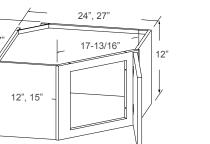


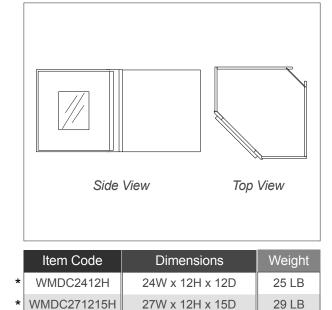
	Item Code	Dimensions	Weight
	WDC2442	24W x 42H x 12D	72 LB
*	WDC274215	27W x 42H x 15D	87 LB



iagonal Corner Insert Door - 12"H Wall Dia Glass II

Wall Diagonal Corner - 42"H





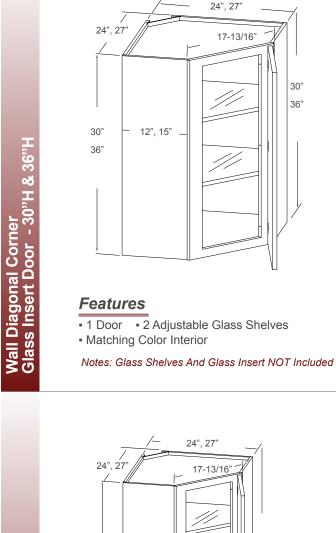
Notes: Glass Insert NOT Included

Features

• 1 Door • No Shelf

Matching Color Interior

PLEASE CALL FIRST Availability for a particular product style and color may vary depending on locations. Please check with your local *J&K Cabinetry* authorized wholesaler for current availability before planning your projects.



42" 12", 15"– Features 1 Door 3 Adjustable Glass Shelves Matching Color Interior

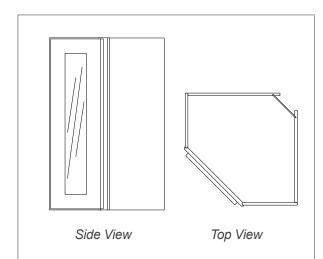
- 42"H

Wall Diagonal Corne Glass Insert Door - 4

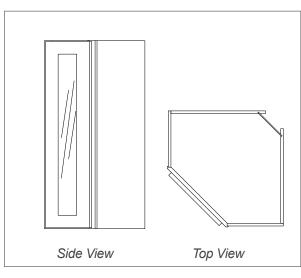
Notes: Glass Shelves And Glass Insert NOT Included

PLEASE CALL FIRST All specifications are subject to change without notice. All images are for reference only. To ensure the highest satisfaction, we strongly recommend you view an actual sample for product style and construction.





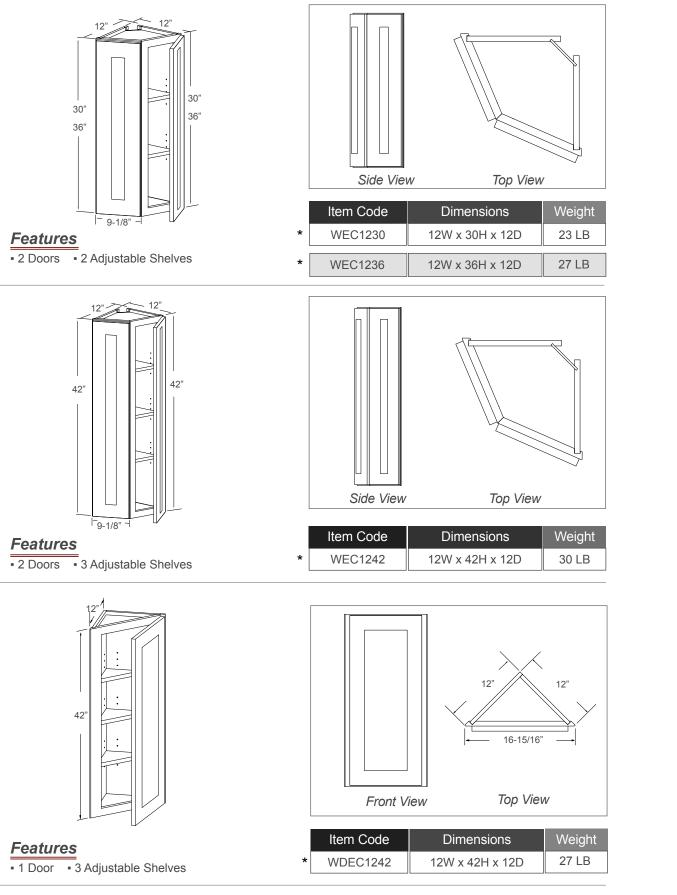
	Item Code	Dimensions	Weight
	WMDC2430H	24W x 30H x 12D	39 LB
	WMDC2436H	24W x 36H x 12D	46 LB
*	WMDC273615H	27W x 36H x 15D	54 LB



	Item Code	Dimensions	Weight
	WMDC2442H	24W x 42H x 12D	50 LB
*	WMDC274215H	27W x 42H x 15D	63 LB



WALL CABINETS



PLEASE CALL FIRST Availability for a particular product style and color may vary depending on locations. Please check with your local *J&K Cabinetry* authorized wholesaler for current availability before planning your projects.

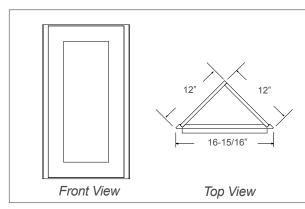


PLEASE CALL FIRST All specifications are subject to change without notice. All images are for reference only. To ensure the highest satisfaction, we strongly recommend you view an actual sample for product style and construction.

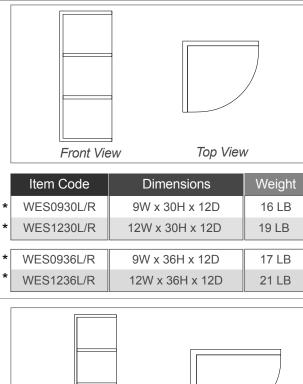
Wall End Corner - 30"H

www.jk





	Item Code	Dimensions	Weight
*	WDEC1230	12W x 30H x 12D	20 LB
*	WDEC1236	12W x 36H x 12D	23 LB

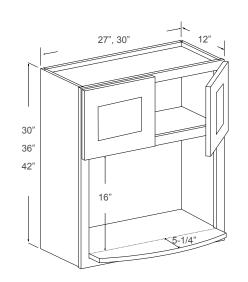




	Front Vie	ew Top Vie	W
	Item Code	Dimensions	Weight
*	WES0942L/R	9W x 42H x 12D	21 LB
*	WES1242L/R	12W x 42H x 12D	24 LB



GLASS SHELF & INSERT



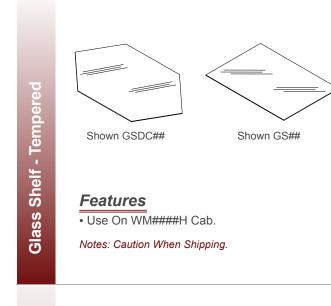
	F	ea	tul	res
--	---	----	-----	-----

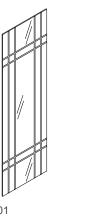
- 2 Doors No Shelf
- 1 Open Shelf with 16"H
- (Shelf overhang 5-1/4")

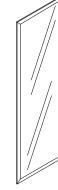
Matching Color Finish

Front V	liew	Side	View
Item Code	Dim	ensions	Weight

	item code	Dimensions	weigin
*	WBL2730	27W x 30H x 12D	36 LB
*	WBL3030	30W x 30H x 12D	42 LB
*	WBL2736	27W x 36H x 12D	42 LB
*	WBL3036	30W x 36H x 12D	46 LB
*	WBL2742	27W x 42H x 12D	47 LB
*	WBL3042	30W x 42H x 12D	51 LB







01 Grid Pattern

02 Beveled Edge

Size Code	Fits	
A01	All Except E&K	
A02	All Except Lar	
K01	Only E&K Door Styles	

Features

Glass Insert - Tempered - Grid Pattern

Use On WM####H

- WM24##H ~ WM36##H Cab:
- Need Two Glass Inserts.

Notes: Caution When Shipping.


PLEASE CALL FIRST All specifications are subject to change without notice. All images are for reference only. To ensure the highest satisfaction, we strongly recommend you view an actual sample for product style and construction.

PLEASE CALL FIRST Availability for a particular product style and color may vary depending on locations. Please check with your local *J&K Cabinetry* authorized wholesaler for current availability before planning your projects.



Item Code	Weight
GS12	3 LB
GS15	4 LB
GS18	5 LB
GS21	6 LB
GS24	7 LB
GS27	8 LB
GS30	8 LB
GS33	9 LB
GS36	10 LB
GSDC24	15 LB
GSDC27	19 LB

WM1212G-A01-02/ K01 WM1230G-A01-02/ K01	/eight 1 LB
WM1230G-A01-02/ K01	1 I R
	3 LB
WM1236G-A01-02/ K01	4 LB
WM1242G-A01-02/ K01	4 LB
WM1512G-A01-02/ K01	1 LB
WM1530G-A01-02/ K01	4 LB
WM1536G-A01-02/ K01	5 LB
WM1542G-A01-02/ K01	6 LB
WM1812G-A01-02/ K01	2 LB
WM1830G-A01-02/ K01	6 LB
WM1836G-A01-02/ K01	7 LB
WM1842G-A01-02/ K01	8 LB
WM2112G-A01-02/ K01	2 LB
WM2130G-A01-02/ K01	7 LB
WM2136G-A01-02/ K01	9 LB
WM2142G-A01-02/ K01 1	0 LB
WM2712G-A01-02/ K01	3 LB
WM2730G-A01-02/ K01	4 LB
WM2736G-A01-02/ K01	5 LB
WM2742G-A01-02/ K01	5 LB
WM3312G-A01-02/ K01	4 LB
WM3330G-A01-02/ K01	5 LB
WM3336G-A01-02/ K01	6 LB
	7 LB



PANTRY & OVEN CABINETS

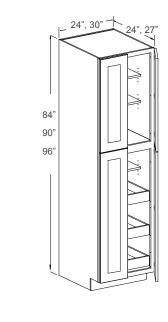


PANTRY & OVEN CABINETS

18" - \

24", 27

84 90 6 Cabinet - 84"/ Features 2 Doors Pantry 2 Adjustable Top Shelves 1 Adjustable Middle Shelf 3 Bottom Roll-Out Trays Notes: 3 Adjustable Top Shelves In 96"H Cabinet.



Features

4 Doors

Cabinet - 84"/ 90"/ 96"H

Pantry

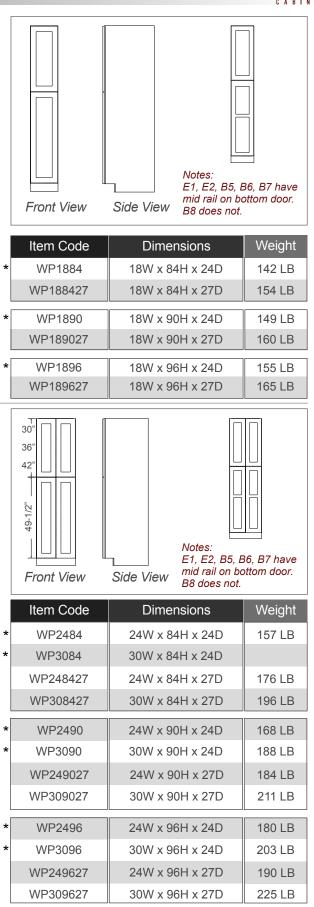
- 2 Adjustable Top Shelves
- 1 Adjustable Middle Shelf
- 3 Bottom Roll-Out Trays

Notes:

3 Adjustable Top Shelves In 96"H Cabinet.

PLEASE CALL FIRST All specifications are subject to change without notice. All images are for reference only. To ensure the highest satisfaction, we strongly recommend you view an actual sample for product style and construction.





PANTRY & OVEN CABINETS

Features

1 Large Open Shelf 38-7/16"H

1-1/2"W on 30" Cab 2-1/8"W on 33" Cab

1 Adjustable Top Shelf In 96"H Cabinet

If 33"W, Confirm Opening Width After Placing

1 Small Bottom Drawer

I Large Bottom Drawer

1-1/2"W on new 33" Cab

2 Doors

- No Shelf

Frame/Stile:

Notes:

11-1/2" 17-1/2"

23-1/2"

10-1/2

38-7/16'

2-7/8" 📥

Item Code

OC308427

OC338427

OC309027

+

27

28-3/4"

or

30'

Front View





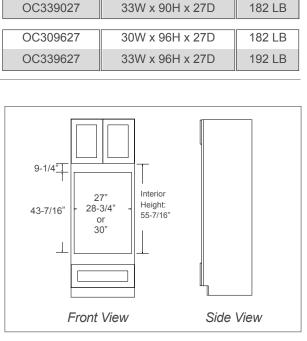


84" 90" 96" Notes: 1. Trim or Add to Fit Oven. 2. Older 33" wide Oven Cabinet is not recommended for stacking cabinet, due to frame/stile differences. **Opening Shelf Dimension** 30" Cab

30"

30" Cab 27"W X 38-7/16"H			
33" Cab	28-3/4"W or 30"W X 38-7/16"H		
	Door Style	Drawer	Drawer
	Door Style	Upper	Lower
	K3, K8, M01	6"H	11-3/8"H
	All Others	7"H	10-7/8"H





Interior

Height:

49-1/2"

Dimensions

30W x 84H x 27D

33W x 84H x 27D

30W x 90H x 27D

Side View

Weight

160 LB

170 LB

170 LB

Item Code	Dimensions	Weight
OC308427WO	30W x 84H x 27D	132 LB
OC338427WO	33W x 84H x 27D	142 LB
OC309027WO	30W x 90H x 27D	145 LB
OC339027WO	33W x 90H x 27D	155 LB
0000021110	0000 X 0001 X 27 B	
OC309627WO	30W x 96H x 27D	158 LB
OC339627WO	33W x 96H x 27D	169 LB

PLEASE CALL FIRST Availability for a particular product style and color may vary depending on locations. Please check with your local J&K Cabinetry authorized wholesaler for current availability before planning your projects.

Oven

Tall

Double

STORAGE & ORGANIZATION

STORAGE & ORGANIZATION



Weight

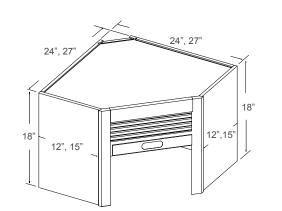
28 LB

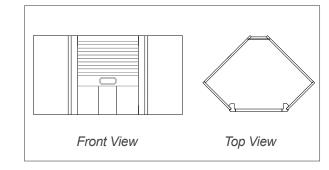
31 LB

Weight

33 LB

STORAGE & ORGANIZATION





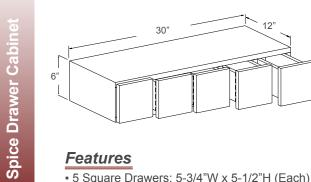
Dimensions

24W x 18H x 12D

27W x 18H x 15D

	Item Code
*	AG2418
*	AG2718

Notes: Use It With Wall Diagonal Cab. Install It After Countertop Is Installed.



Front View	Side View

Features

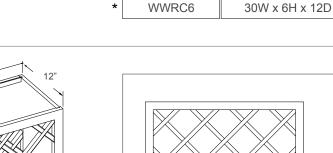
Features

No Shelf

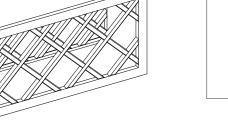
1 Roll-Up Door

• 5 Square Drawers: 5-3/4"W x 5-1/2"H (Each)

Notes: No Glides.



Item Code



Front View	Side View

Dimensions

Item Code	Dimensions	Weight
30WR	30W x 15H x 12D	22 LB
36WR	36W x 15H x 12D	25 LB

PLEASE CALL FIRST Availability for a particular product style and color may vary depending on locations. Please check with your local *J&K Cabinetry* authorized wholesaler for current availability before planning your projects.

			Top View	₩ Side	
Glass Rack	 Features 7 Rail Openings in 30"W 9 Rail Openings in 36"W Matching Color Finish 		Item Code 30GR 36GR	Dimensions 30W x 1-1/2H x 12D 36W x 1-1/2H x 12D	Weight 4 LB 4 LB
Knee Drawer	7-5/8" 8-5/8" • 1 Drawer	21" wer Height 6"	Front Vie Flem Code FD24 FD27 FD30	Dimensions 24W x 21D 27W x 21D 30W x 21D	ïew Weight 26 LB 29 LB 32 LB
Kne	S, H9, E, B	7" *	FD36	36W x 21D	36 LB
			1000	0000 X 210	
oll-Out Tray	8" ~ 32"	22"	Item Code RD12 RD15 RD18 RD21 RD24 RD27 RD30	Dimensions 8W x 3-3/4H x 22D 11W x 3-3/4H x 22D 14W x 3-3/4H x 22D 17W x 3-3/4H x 22D 20W x 3-3/4H x 22D 23W x 3-3/4H x 22D 26W x 3-3/4H x 22D	Weight 8 LB 9 LB 10 LB 10 LB 11 LB 11 LB 13 LB

Features 10 Compartments in 30"W 14 Compartments in 36"W

Matching Color Finish

15"

Rack

Wine

Garage

Appliance

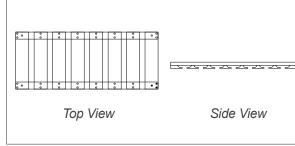
Wall

Notes: For 24" Deep Cabinet only.

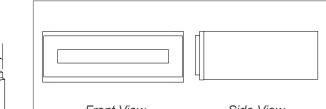
Ř

PLEASE CALL FIRST All specifications are subject to change without notice. All images are for reference only. To ensure the highest satisfaction, we strongly recommend you view an actual sample for product style and construction.





Item Code	Dimensions	Weight
30GR	30W x 1-1/2H x 12D	4 LB
36GR	36W x 1-1/2H x 12D	4 LB



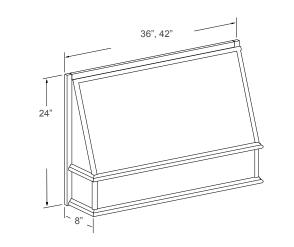
Front V	ïew
---------	-----



HOODS & SPECIALTY CABINETS

BATHROOM VANITIES





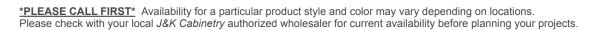
<u>Feature</u>s


Range Wood Hood

RHE3624 - Inside Dimensions: 32.5W x 7.5H x 7.5D
 RHE4224 - Inside Dimensions: 38.5W x 7.5H x 7.5D

Front View	Side View

	Item Code	Dimensions	Weight
*	RHE3624	36W x 24H x 8D	20 LB
*	RHE4224	42W x 24H x 8D	22 LB

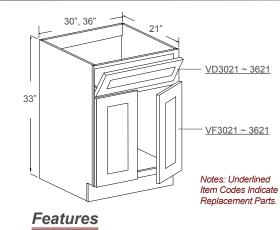




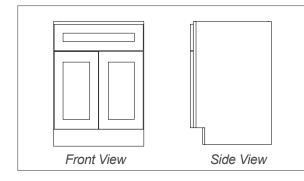
BATHROOM VANITIES



BATHROOM VANITIES



- 1 Tilt-Out Drawer With Tray
- 2 Doors
- No Shelf
- Notes: Back Panel Open

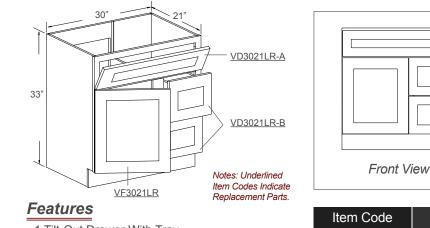


Item Code	Dimensions	Weight
FA3021	30W x 33H x 21D	45 LB
FA3621	36W x 33H x 21D	51 LB

Side View

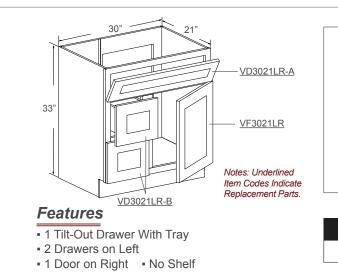
Weight

75 LB



- 1 Tilt-Out Drawer With Tray
- 1 Door on Left
- 2 Drawers on Right No Shelf Notes: Back Panel Open On Left

Notes: Back Panel Open On Right



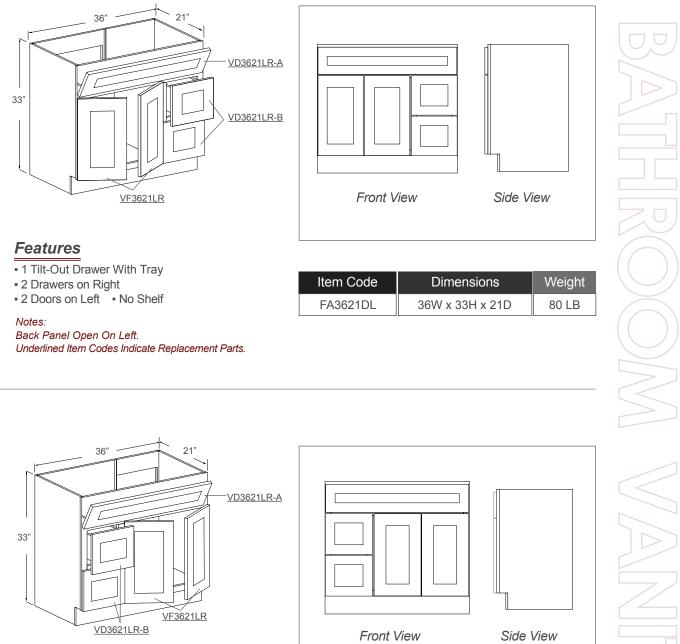
Front View	Side View

Dimensions

30W x 33H x 21D

Item Code	Dimensions	Weight
FA3021DR	30W x 33H x 21D	75 LB

PLEASE CALL FIRST Availability for a particular product style and color may vary depending on locations. Please check with your local *J&K Cabinetry* authorized wholesaler for current availability before planning your projects.

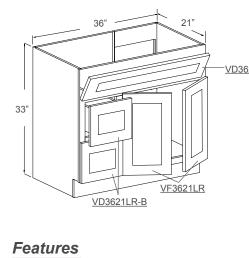


Sink Cabinet

Vanity

Sink Cabinet

Vanity



- 1 Tilt-Out Drawer With Tray 2 Drawers on Left
- 2 Doors on Right No Shelf

Notes:

Back Panel Open On Right.

Underlined Item Codes Indicate Replacement Parts.

PLEASE CALL FIRST All specifications are subject to change without notice. All images are for reference only. To ensure the highest satisfaction, we strongly recommend you view an actual sample for product style and construction.

Sink Cabinet

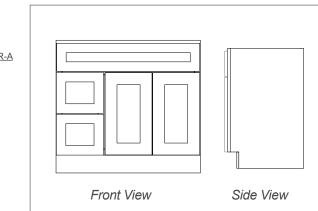
Vanity 4

FA3021DL





Item Code	Dimensions	Weight
FA3621DL	36W x 33H x 21D	80 LB

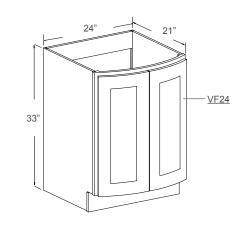


Item Code	Dimensions	Weight
FA3621DR	36W x 33H x 21D	80 LB

BATHROOM VANITIES



BATHROOM VANITIES



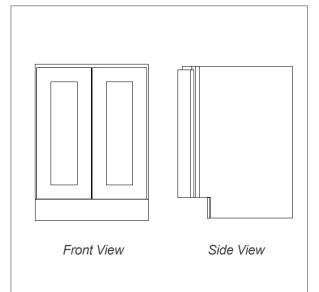
Features

2 Curved Doors
 No Shelf

Notes: Back Bang

Back Panel Open Underlined Item Codes Indicate Replacement Parts.

Not Available For E, S, B-series : FSVA24



	Item Code	Dimensions	Weight
*	FSVA24	24W x 33H x 21D	38 LB

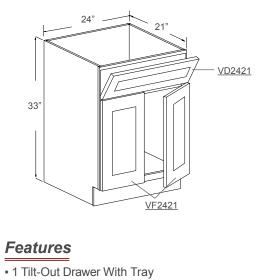
Side View

Dimensions

24W x 33H x 21D

Weight

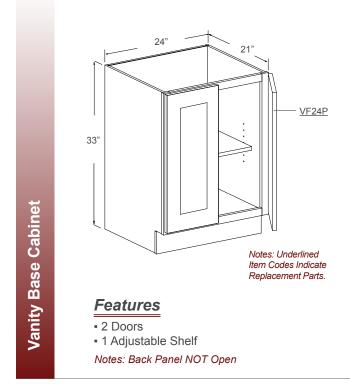
42 LB

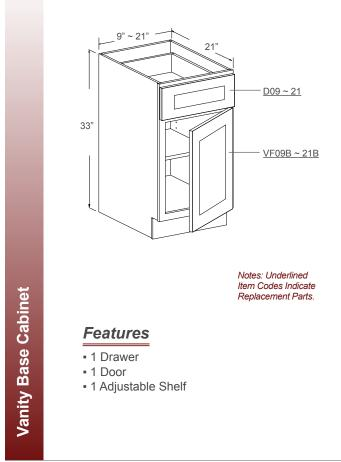


2 Doors • No Shelf

Notes:
Back Panel NOT Open
Underlined Item Codes Indicate Replacement Parts.

PLEASE CALL FIRST Availability for a particular product style and color may vary depending on locations. Please check with your local *J&K Cabinetry* authorized wholesaler for current availability before planning your projects.





PLEASE CALL FIRST All specifications are subject to change without notice. All images are for reference only. To ensure the highest satisfaction, we strongly recommend you view an actual sample for product style and construction.

Cabinet

Sink

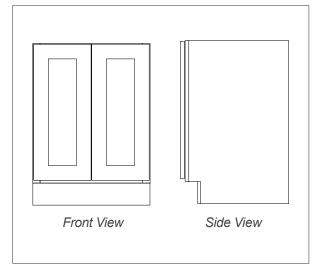
Vanity 8

Front View

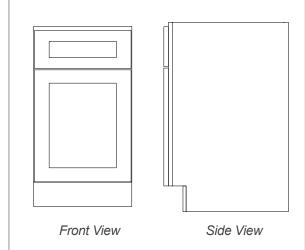
Item Code

SVA2421





	Item Code	Dimensions	Weight
*	SVA24P	24W x 33H x 21D	43 LB

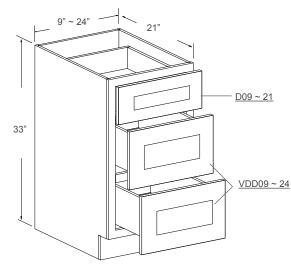


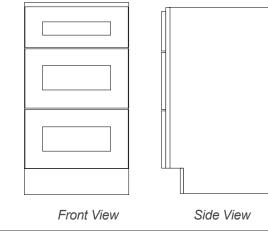
	Item Code	Dimensions	Weight
*	SVA09B	9W x 33H x 21D	36 LB
*	SVA12B	12W x 33H x 21D	40 LB
*	SVA15B	15W x 33H x 21D	42 LB
*	SVA18B	18W x 33H x 21D	47 LB
*	SVA21B	21W x 33H x 21D	52 LB

BATHROOM VANITIES



BATHROOM VANITIES



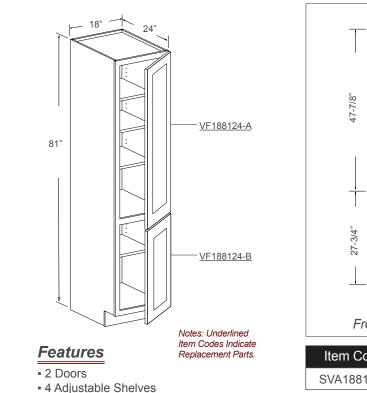


	Notes: Underlined Item Codes Indicate Replacement Parts.
/er	


1 Small Drawer2 Large Drawers

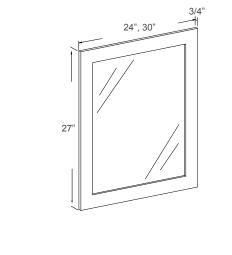
Features

Item Code	Dimensions	Weight
SVA09D	9W x 33H x 21D	53 LB
SVA12D	12W x 33H x 21D	60 LB
SVA15D	15W x 33H x 21D	66 LB
SVA18D	18W x 33H x 21D	70 LB
SVA21D	21W x 33H x 21D	75 LB
SVA24D	24W x 33H x 21D	79 LB



PLEASE CALL FIRST Availability for a particular product style and color may vary depending on locations. Please check with your local *J&K Cabinetry* authorized wholesaler for current availability before planning your projects.

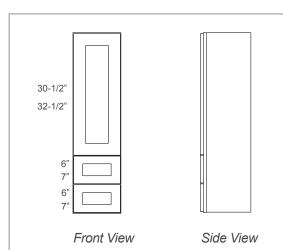




Vanity Mirror

PLEASE CALL FIRST All specifications are subject to change without notice. All images are for reference only. To ensure the highest satisfaction, we strongly recommend you view an actual sample for product style and construction.





ht		Item Code	Dimensions	Weight
	*	DV1245	12W x 45-1/2H x 12D	42 LB

Features

1 Door

2 Adjustable Shelves

	Item Code	Dimensions	Weight
*	WV12336	12W x 33H x 6D	18 LB

Features


Wooden Frame

Beveled Edge Mirror (Not Tempered)

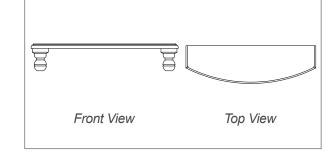
Notes: Hanging Hardware NOT Included

Item Code	Dimensions	Weight
SVAM2427	24W x 27H x 3/4D	15 LB
SVAM3027	30W x 27H x 3/4D	20 LB



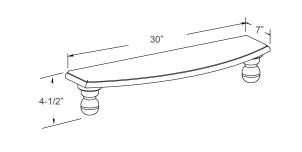


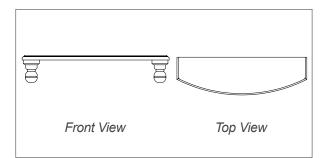
24" 4-1/2" 4



Notes: Use With Vanity Sink Cabinet Curved Door FSVA24

	Item Code	Dimensions	Weight
*	#24	24W x 4-1/2H x 7D	3 LB





Notes: Use With Vanity Sink Cabinet Curved Door FSVA24

	Item Code	Dimensions	Weight	
*	#30	30W x 4-1/2H x 7D	4 LB	

PLEASE CALL FIRST Availability for a particular product style and color may vary depending on locations. Please check with your local *J&K Cabinetry* authorized wholesaler for current availability before planning your projects.

1-1/2"

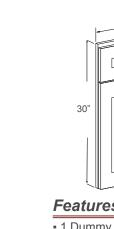
1-1/2"



Weight

11 LB

DUMMY DOORS, DRAWERS & REPLACEMENTS



Door & Drawer With

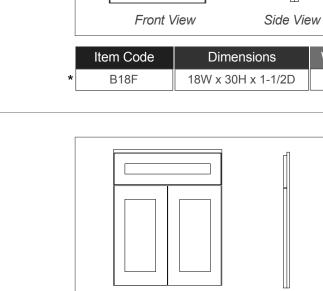
Dummy

Door & Drawer With

Dummy

Features

- 1 Dummy Drawer
- 1 Dummy Door Face-Frame Attached
- Notes: NOT For Replacement



Features

30

- 1 Dummy Drawer
- 2 Dummy Doors
- Face-Frame Attached
- Notes: NOT For Replacement



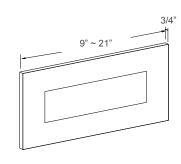
1-1/2" 30", 36" 30"
Features
 2 Dummy Drawers 2 Dummy Doors Face-Frame Attached Notes: NOT For Replacement

Front \	/iew	Side Vi	ew
Item Code	Dimer	nsions	Weight
B24F	24W x 30ł	H x 1-1/2D	12 LB
		,	

Front View Side View

	Item Code	Dimensions	Weight
*	B30F	30W x 30H x 1-1/2D	20 LB
*	B36F	36W x 30H x 1-1/2D	24 LB

PLEASE CALL FIRST Availability for a particular product style and color may vary depending on locations. Please check with your local J&K Cabinetry authorized wholesaler for current availability before planning your projects.



Features

1 Replacement Drawer Panel

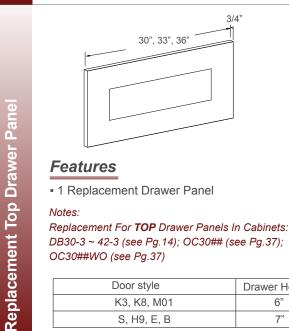
Notes:

Panel

Replacement Top Drawer

Replacement For TOP Drawer Panels In Cabinets: B09 ~ 42 (see Pg.13,14); DB12-3 ~ 24-3 (see Pg.14); BBC39 ~ 42 (see Pg.16); BEC24 (see Pg.19); SVA09B ~ 21B (see Pg.46); SVA09D ~ 24D (see Pg.47)

Door style	Drawer Heigh
K3, K8, M01	6"
S, H9, E, B	7"
- 1 - 1 1	



	Door style	Drawer Height
	K3, K8, M01	6"
	S, H9, E, B	7"

PLEASE CALL FIRST All specifications are subject to change without notice. All images are for reference only. To ensure the highest satisfaction, we strongly recommend you view an actual sample for product style and construction.

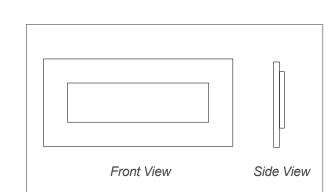




Front View

Side View

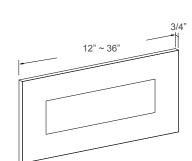
	Item Code	Dimensions	Weight
*	D09	9W x 3/4D	1 LB
*	D12	12W x 3/4D	2 LB
*	D15	15W x 3/4D	3 LB
*	D18	18W x 3/4D	3 LB
*	D21	21W x 3/4D	3 LB
*	D24	24W x 3/4D	4 LB
*	D27	27W x 3/4D	4 LB
*	D30L	15W x 3/4D	3 LB
*	D30R	15W x 3/4D	3 LB
*	D33L	16-1/2W x 3/4D	3 LB
*	D33R	16-1/2W x 3/4D	3 LB
*	D36L	18W x 3/4D	3 LB
*	D36R	18W x 3/4D	3 LB
*	D42L	21W x 3/4D	3 LB
*	D42R	21W x 3/4D	3 LB



	Item Code	Dimensions	Weight
*	D30S	30W x 3/4D	5 LB
*	D33S	33W x 3/4D	6 LB
*	D36S	36W x 3/4D	7 LB



DUMMY DOORS, DRAWERS & REPLACEMENTS



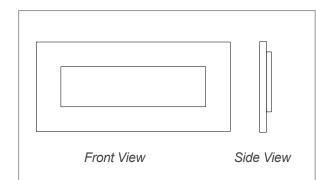
Features

Notes:

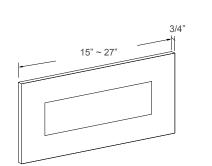
• 1 Replacement Drawer Panel

Replacement For BOTTOM Drawer Panels In Cabinets: DB12-3 ~ 42-3 (see Pg.14); OC30## (see Pg.37); OC30##WO (see Pg.37)

Door style	Drawer Height
K3, K8, M01	11-1/2"
S, H, E, B	11"



	Item Code	Dimensions	Weight
*	DD12	12W x 3/4D	3 LB
*	DD15	15W x 3/4D	4 LB
*	DD18	18W x 3/4D	5 LB
*	DD21	21W x 3/4D	5 LB
*	DD24	24W x 3/4D	6 LB
*	DD30	30W x 3/4D	8 LB
*	DD33	33W x 3/4D	9 LB
*	DD36	36W x 3/4D	9 LB

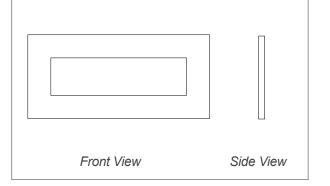


Features

1 Replacement Tilt-Out Drawer Panel

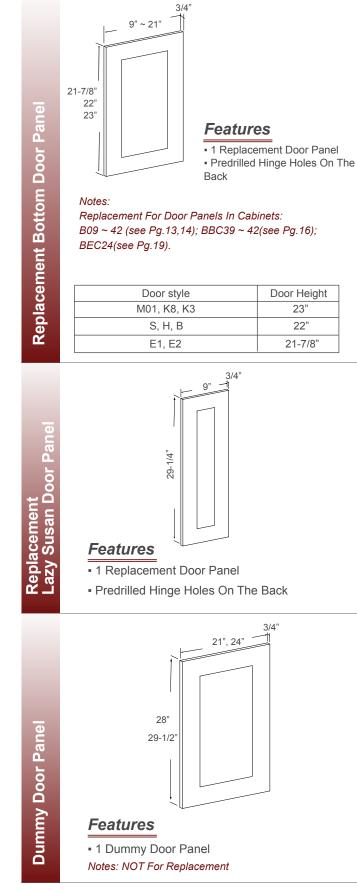
Notes:	
Replacement For Sink Drawer Panels In Cabinets:	
SB30 ~ 42 (see Pg.17)	

Door style	Drawer Height
K3, K8, M01	6"
S, H, E, B	7"



	Item Code	Dimensions	Weight
*	DS27	27W x 3/4D	3 LB
*	DS30L	15W x 3/4D	2 LB
*	DS30R	15W x 3/4D	2 LB
*	DS33L	16-1/2W x 3/4D	2 LB
*	DS33R	16-1/2W x 3/4D	2 LB
*	DS36L	18W x 3/4D	2 LB
*	DS36R	18W x 3/4D	2 LB
*	DS42L	21W x 3/4D	2 LB
*	DS42R	21W x 3/4D	2 LB

PLEASE CALL FIRST Availability for a particular product style and color may vary depending on locations. Please check with your local *J&K Cabinetry* authorized wholesaler for current availability before planning your projects.



PLEASE CALL FIRST All specifications are subject to change without notice. All images are for reference only. To ensure the highest satisfaction, we strongly recommend you view an actual sample for product style and construction.

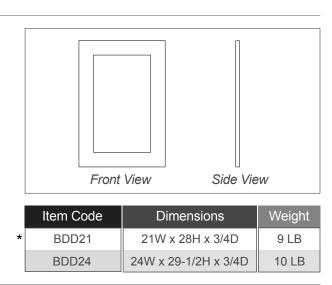


Front View	Side View	

<u>)</u>			
	Item Code	Dimensions	Weight
*	F09	9W x 3/4D	3 LB
*	F12	12W x 3/4D	4 LB
*	F15	15W x 3/4D	5 LB
*	F18	18W x 3/4D	6 LB
*	F21	21W x 3/4D	7 LB
*	F27	13-1/2W x 3/4D	4 LB
*	F33	16-1/2W x 3/4D	5 LB

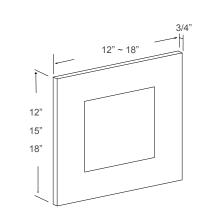
Notes: Replacement For Door Panels In Cabinets: LS3612 (see Pg.16)

	Item Code	Dimensions	Weight
*	LS12	12W x 29-1/4H x 3/4D	4 LB





DUMMY DOORS, DRAWERS & REPLACEMENTS



	Item Code	Dimensions	Weight
*	W2412F	12W x 12H x 3/4D	2 LB
*	W3012F	15W x 12H x 3/4D	3 LB
*	W3312F	16-1/2W x 12H x 3/4D	3 LB
*	W3612F	18W x 12H x 3/4D	3 LB
*	W3015F	15W x 15H x 3/4D	3 LB
*	W3315F	16-1/2W x 15H x 3/4D	4 LB
*	W3615F	18W x 15H x 3/4D	4 LB
*	W3018F	15W x 18H x 3/4D	4 LB
*	W3318F	16-1/2W x 18H x 3/4D	4 LB
*	W3618F	18W x 18H x 3/4D	4 LB

Features

- I Replacement Door Panel
- Predrilled Hinge Holes On The Back

Notes:

Replacement For Wall Door Panels In Cabinets: W2412 ~ 3618 (see Pg.23)

	3/4" 15", 16-1/2", 18"
21" 24"	

	Item Code	Dimensions	Weight
*	W3021F	15W x 21H x 3/4D	4 LB
*	W3321F	16-1/2W x 21H x 3/4D	5 LB
*	W3621F	18W x 21H x 3/4D	5 LB
*	W3024F	15W x 24H x 3/4D	5 LB
*	W3324F	16-1/2W x 24H x 3/4D	6 LB
*	W3624F	18W x 24H x 3/4D	6 LB

Features


• 1 Replacement Door Panel

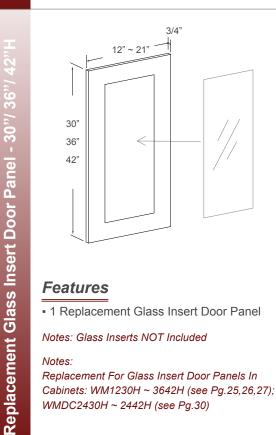
Predrilled Hinge Holes On The Back

Notes:

Replacement For Wall Door Panels In Cabinets: W3021 ~ 3027 (see Pg.21,22)

PLEASE CALL FIRST Availability for a particular product style and color may vary depending on locations. Please check with your local *J&K Cabinetry* authorized wholesaler for current availability before planning your projects.





<u>*PLEASE CALL FIRST</u>* All specifications are subject to change without notice. All images are for reference only. To ensure the highest satisfaction, we strongly recommend you view an actual sample for product style and construction.

Door

Wall

Replacement




1		D	
	Item Code	Dimensions	Weight
*	W0930F	9W x 30H x 3/4D	4 LB
	W1230F	12W x 30H x 3/4D	5 LB
*	W1530F	15W x 30H x 3/4D	7 LB
*	W1830F	18W x 30H x 3/4D	8 LB
*	W2130F	21W x 30H x 3/4D	9 LB
*	W2730F	13-1/2W x 30H x 3/4D	6 LB
*	W3330F	16-1/2W x 30H x 3/4D	7 LB
*	W0936F	9W x 36H x 3/4D	5 LB
	W1236F	12W x 36H x 3/4D	6 LB
*	W1536F	15W x 36H x 3/4D	7 LB
*	W1836F	18W x 36H x 3/4D	9 LB
*	W2136F	21W x 36H x 3/4D	10 LB
*	W2736F	13-1/2W x 36H x 3/4D	7 LB
*	W3336F	16-1/2W x 36H x 3/4D	8 LB
*	W0942F	9W x 42H x 3/4D	5 LB
	W1242F	12W x 42H x 3/4D	7 LB
*	W1542F	15W x 42H x 3/4D	8 LB
*	W1842F	18W x 42H x 3/4D	9 LB
*	W2142F	21W x 42H x 3/4D	11 LB
*	W2742F	13-1/2W x 42H x 3/4D	8 LB
*	W3342F	16-1/2W x 42H x 3/4D	9 LB

	Item Code	Dimensions	Weight
*	WM1230	12W x 30H x 3/4D	3 LB
*	WM1530	15W x 30H x 3/4D	3 LB
*	WM1830	18W x 30H x 3/4D	4 LB
*	WM2130	21W x 30H x 3/4D	4 LB
*	WM2730	13-1/2W x 30H x 3/4D	3 LB
*	WM3330	16-1/2W x 30H x 3/4D	3 LB
*	WM1236	12W x 36H x 3/4D	3 LB
*	WM1536	15W x 36H x 3/4D	4 LB
*	WM1836	18W x 36H x 3/4D	4 LB
*	WM2136	21W x 36H x 3/4D	5 LB
*	WM2736	13-1/2W x 36H x 3/4D	3 LB
*	WM3336	16-1/2W x 36H x 3/4D	4 LB
*	WM1242	12W x 42H x 3/4D	3 LB
*	WM1542	15W x 42H x 3/4D	4 LB
*	WM1842	18W x 42H x 3/4D	5 LB
*	WM2142	21W x 42H x 3/4D	6 LB
*	WM2742	13-1/2W x 42H x 3/4D	5 LB
*	WM3342	16-1/2W x 42H x 3/4D	5 LB
*	WMDC2430	15W x 30H x 3/4D	4 LB
*	WMDC2436	15W x 36H x 3/4D	5 LB
*	WMDC2442	15W x 42H x 3/4D	5 LB



PANELS & FILLERS



12", 13-1/2"

49-1/2"

3/4'

Features

1 Replacement Door Panel

Notes:

Replacement For Pantry BOTTOM Door Panels In Cabinets: WP18## ~ 30## (see Pg.36).

Item Code	Dimensions	Weight
WP18BF	18W x 49-1/2H x 3/4D	12 LB
WP24BF	12W x 49-1/2H x 3/4D	8 LB
WP30BF	15W x 49-1/2H x 3/4D	10 LB

Features

I Dummy Door Panel

Notes: NOT For Replacement, for 24"W use WP24BF

Item Code	Dimensions	Weight
PDDL27	13-1/2W x 49-1/2H x 3/4D	9 LB

PLEASE CALL FIRST Availability for a particular product style and color may vary depending on locations. Please check with your local *J&K Cabinetry* authorized wholesaler for current availability before planning your projects.

D B **Dummy Pantry Lower Door**

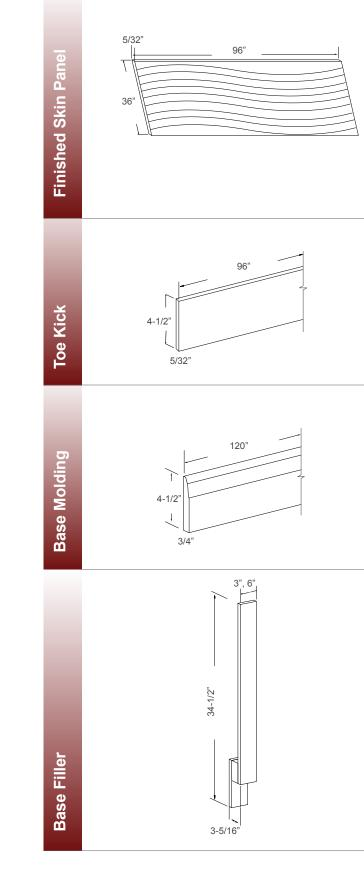
Replacement Pantry Botton Door Panel



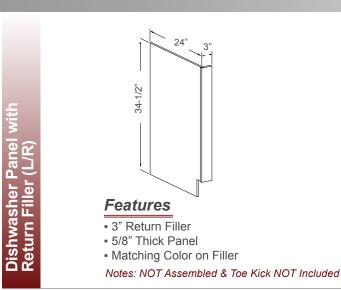
PANELS & FILLERS

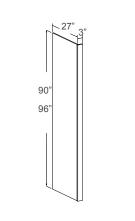


PANELS & FILLERS



PLEASE CALL FIRST All specifications are subject to change without notice. All images are for reference only. To ensure the highest satisfaction, we strongly recommend you view an actual sample for product style and construction.





Features

• 3" Return Filler

Item Code

DWR

• 5/8" Thick Panel - can be utilized for custom cabinetry

Dimensions

3W x 34-1/2H x 24D

Side View

Weight

10 LB

Matching Color on Exterior, edges not finished

Front View

Item Code	Dimensions	Weight
RRP9627	3W x 96H x 27D	40 LB

Notes: NOT Assembled



Item Code	Dimensions	Weight
RRP9627*3/4	3/4W x 96H x 27D	50 LB

Features

90" 96"

- 3/4" Thick Panel
- 4 Side-Edge Banded
- Matching Color on All Sides & Surfaces

3/4

PLEASE CALL FIRST Availability for a particular product style and color may vary depending on locations. Please check with your local *J&K Cabinetry* authorized wholesaler for current availability before planning your projects.



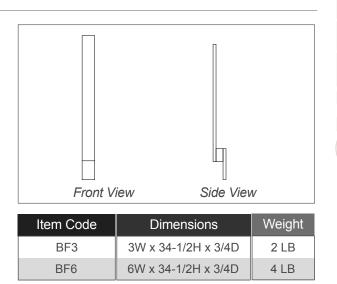
Features

- Long Grain Pattern in 36"H & 42"H Panels
- Matching Color on One Side

Item Code	Dimensions	Weight
BP9636	96W x 36H x 5/32D	12 LB
BP9030	9000 X 30H X 3/32D	IZ LD

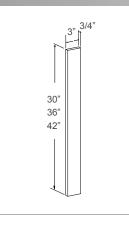
Item Code	Dimensions	Weight
TK8	4-1/2W x 96H x 5/32D	1.4 LB

Item Code	Dimensions	Weight
BM10-4-1/2	4-1/2W x 120H x 3/4D	8 LB

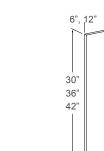


PANELS & FILLERS





Item Code	Dimensions	Weight
WF330	3W x 30H x 3/4D	1 LB
WF336	3W x 36H x 3/4D	2 LB
WF342	3W x 42H x 3/4D	2 LB

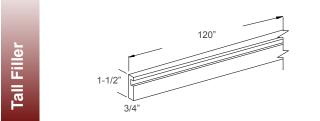


Wall Filler

Wall Filler

Tall Filler

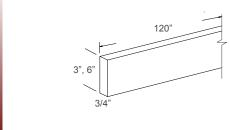
	Item Code	Dimensions	Weight
	WF630	6W x 30H x 3/4D	3 LB
	WF636	6W x 36H x 3/4D	3 LB
*	WF1236	12W x 36H x 3/4D	6 LB
	WF642	6W x 42H x 3/4D	4 LB



Notes:
9/16" Dadoed.

Good for Refridgerator Return use and Semi-custom cabinets.

Item Code	Dimensions	Weight
CM34-1-1/2	1-1/2W x 120H x 3/4D	3 LB



Item Code	Dimensions	Weight
CM34-3	3W x 120H x 3/4D	6 LB
CM34-6	6W x 120H x 3/4D	10 LB

PLEASE CALL FIRST Availability for a particular product style and color may vary depending on locations. Please check with your local *J&K Cabinetry* authorized wholesaler for current availability before planning your projects.



61

www.jkohio.com

MOLDINGS



MOLDINGS

Quarter Round

Outside Corne

Traditional Light Ra

-

3/4

1-1/2"

➡ 3/4"

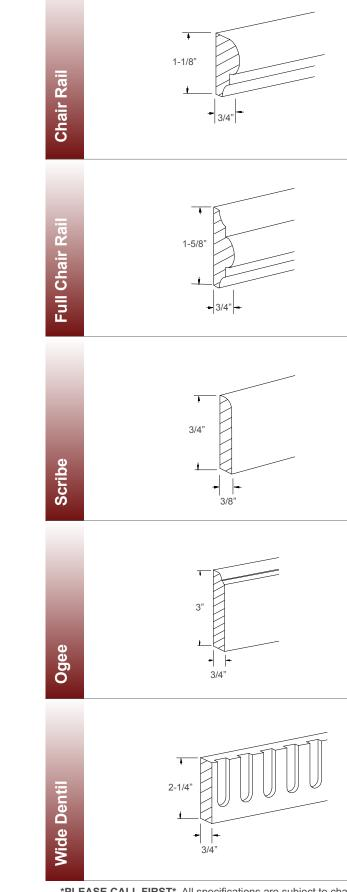
Weight

1.3 LB

Weight

0.7 LB

MOLDINGS



PLEASE CALL FIRST All specifications are subject to change without notice. All images are for reference only. To ensure the highest satisfaction, we strongly recommend you view an actual sample for product style and construction.

Þ	D	
3/4"		
- 3/4	" 🛥	

Item Code
OCM8

Side View

Side View

Dimensions

3/4H x 3/4D x 120L

Side View

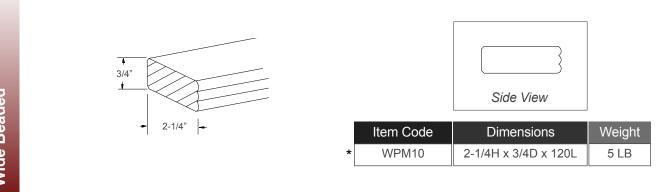
Dimensions 3/4H x 3/4D x 96L

Item Code

QRM10

Item Code	Dimensions	Weight
TLR10-A	1-1/2H x 2-1/4D x 120L	5 LB

Wide Beaded

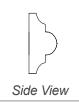


PLEASE CALL FIRST Availability for a particular product style and color may vary depending on locations. Please check with your local *J&K Cabinetry* authorized wholesaler for current availability before planning your projects.





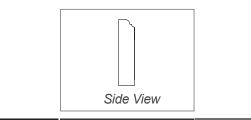
	Item Code	Dimensions	Weight
*	CR10	1-1/8H x 3/4D x 120L	2 LB



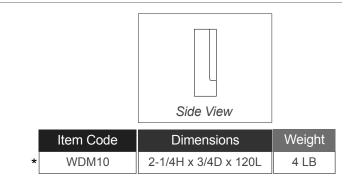
	Item Code	Dimensions	Weight
*	FSM10	1-5/8H x 3/4D x 120L	2 LB



Item Code	Dimensions	Weight
SM8	3/4H x 3/8D x 96L	0.5 LB



Item Code		Dimensions	Weight
*	OGM10	3H x 3/4D x 120L	6 LB





MOLDINGS



Weight

4 LB

Weight

6 LB

Weight

4 LB

3_1/4

Side View

Dimensions

2-3/8H x 2-1/8D x 120L

4-1/4"

Side View

Dimensions

3-1/8H x 2-7/8D x 120L

5-1/4"

Side View

Dimensions

3-3/4H x 3-3/4D x 120L

Item Code

ST10

Item Code

ST10-- 4-1/4

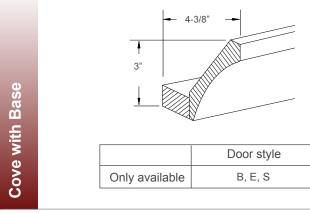
Item Code

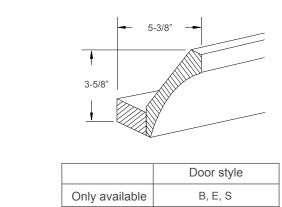
ST10-- 5-1/4

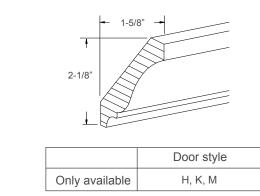
MOLDINGS

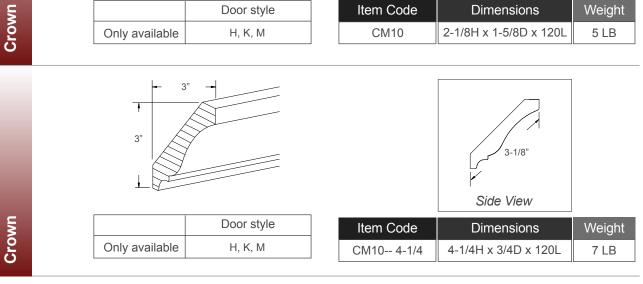
m

Large Cove With

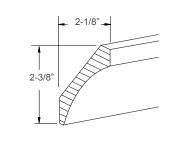




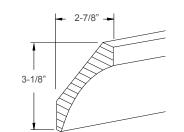




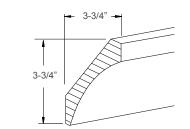
PLEASE CALL FIRST All specifications are subject to change without notice. All images are for reference only. To ensure the highest satisfaction, we strongly recommend you view an actual sample for product style and construction.



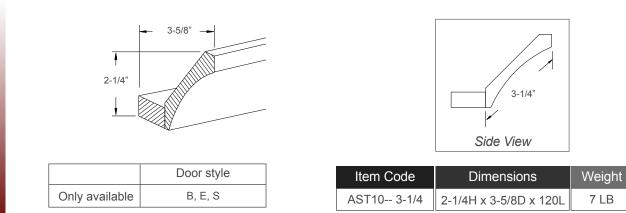
Door styleOnly availableB, E, S



	Door style
Only available	B, E, S



	Door style
Only available	B, E, S



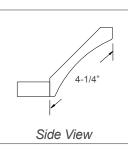
PLEASE CALL FIRST Availability for a particular product style and color may vary depending on locations. Please check with your local *J&K Cabinetry* authorized wholesaler for current availability before planning your projects.

Cove

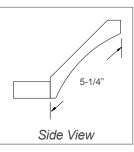
Cove

Cove with Base

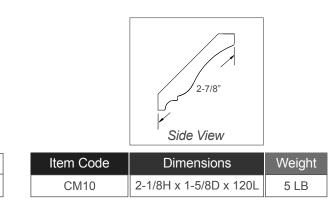




_	Item Code	Dimensions	Weight
	AST10 4-1/4	3H x 4-3/8D x 120L	8 LB



Item Code	Dimensions	Weight
AST10 5-1/4	3-5/8H x 5-3/8D x 120L	9 LB





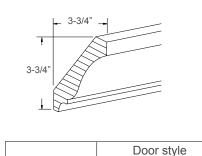
MOLDINGS



Large Crown

Crown with Bas

Crown with Base



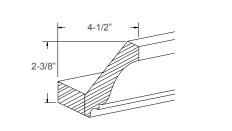
Only available H, K, M

	5-1/4" F Side View	
de	Dimensions	Weight

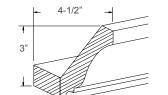
CM10 5-1/4	5-1/4H x 3/4D x 120L	9 LB

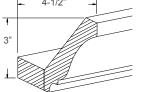
Item Co

Item Code



	Door style
Only available	Н, К, М



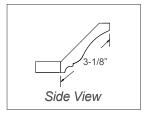


Door style

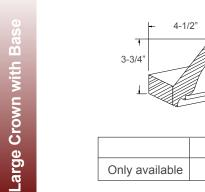
Μ

Door style

H, K, M

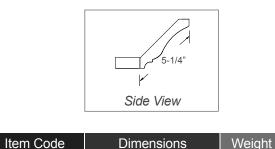


Item Code	Dimensions	Weight
ACM10 4-1/4	3H x 4-1/2D x 120L	10 LB



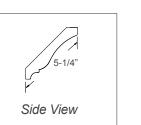
Only available

Only available



3-3/4H x 4-1/2D x 120L

PLEASE CALL FIRST Availability for a particular product style and color may vary depending on locations. Please check with your local *J&K Cabinetry* authorized wholesaler for current availability before planning your projects.



-1/4

Weight

8 LB

12 LB

Side View

Dimensions

ACM10-- 3-1/4 2-3/8H x 4-1/2D x 120L




ACM10-- 5-1/4

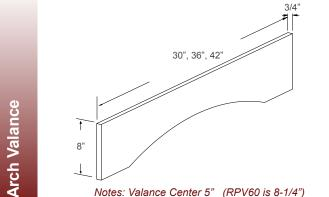
VALANCES **& DECOR BLOCKS**

VALANCES & DECOR BLOCKS

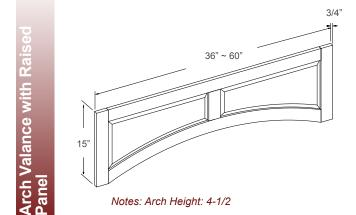


ONLAYS. CORBELS & POSTS



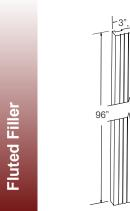


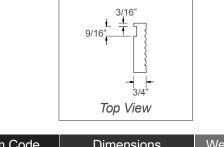
	Item Code	Dimensions	Weight
*	RPV30	30W x 8H x 3/4D	4 LB
*	RPV36	36W x 8H x 3/4D	5 LB
*	RPV42	42W x 8H x 3/4D	6 LB



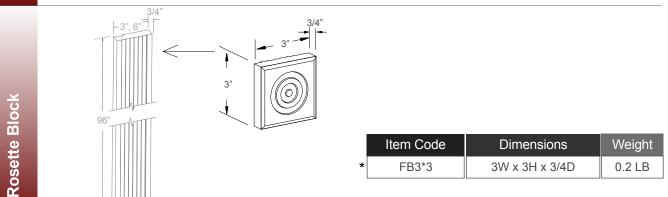
Weight Item Code Dimensions RPV36-A 36W x 15H x 3/4D 7 LB 42W x 15H x 3/4D 8 LB RPV42-A 48W x 15H x 3/4D RPV48-A 9 LB RPV54-A 54W x 15H x 3/4D 10 LB RPV60-A 60W x 15H x 3/4D 11 LB

Notes: Arch Height: 4-1/2





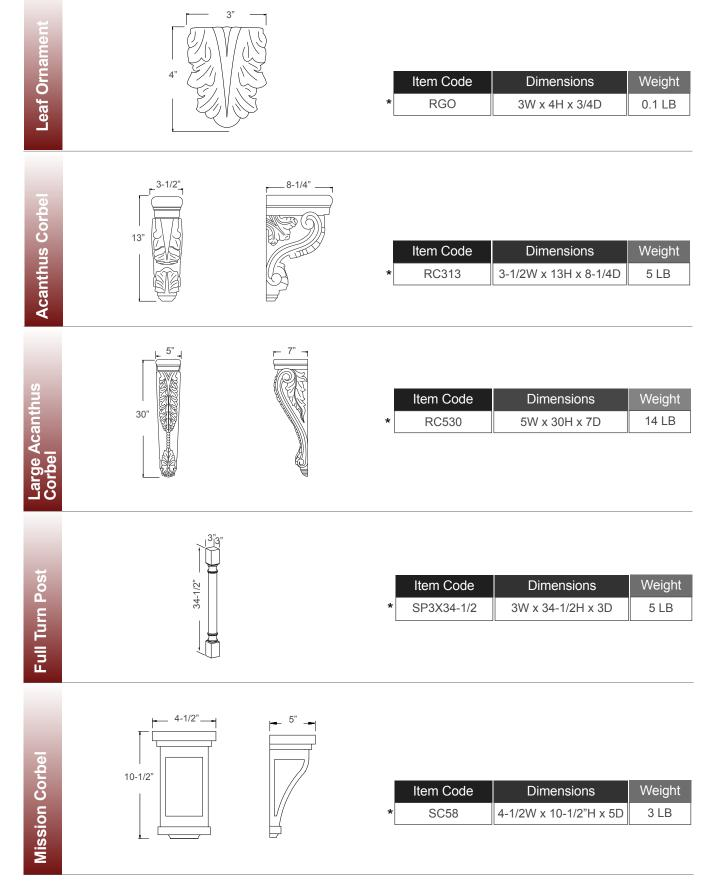
Item Code	Dimensions	Weight	
PCVFF3	3W x 96H x 3/4D	4 LB	



PLEASE CALL FIRST All specifications are subject to change without notice. All images are for reference only. To ensure the highest satisfaction, we strongly recommend you view an actual sample for product style and construction.

ONLAYS, CORBELS & POSTS





PLEASE CALL FIRST Availability for a particular product style and color may vary depending on locations. Please check with your local *J&K Cabinetry* authorized wholesaler for current availability before planning your projects.

www.jkohio.com







www.jkohio.com

Cincinnati: 8800 Global Way Suite 200, West Chester OH 45069 Columbus: 3834 Zane Trace Dr Columbus, OH 43228 Detroit: 47584 Gaellon Dr Plymouth, MI 48170